# Trendway. TrendWall.



# **General Services Administration**

Federal Supply Service

Authorized Federal Supply Schedule Catalog FSC Group 71 – Part 1, Office Furniture FSC Class: 7110 Contract Number GS-29F-0165G Contract Period: October 1, 2001 -September 30, 2007

Small

Business Size:

r. 3

Tax ID Number: Cage Number: Duns Number: CEC Number: 38-1864337 69600 04-368-3515 04469361C

Contractor:

Trendway Corporation P.O. Box 9016 Holland, MI 49422-9016



Contract Administration: (616) 399-3900 Order Placement and Inquiry: 1-800-893-8115

Contract Information	I
Pricing, Procedures and Policies	IX
General Information	1
Space Planning	3
Surface Materials	6
Panels	10
Doors	14
Optional Door Hardware	17
Accessories	18
Electrical Components	29
Trendway GSA Representatives	31

Dimensions are followed by the metric equivalent in millimeters. The abbreviation for millimeter (mm) is deleted. For example: Pass-Through Module is available 48" (1219) wide.

# Contract Information

#### 1a. Special Item Numbers

711-1, Demountable Walls,
711-94, Design and Layout Services (\$50.00/hr.)
711-95, Installation Services

#### 1b. Note:

Lowest price model for 711-1 is located on page 27, catalog numbers TCCPLATE, TCGBLOCK, SITLB, TSCONNECTOR, TCCONNECTOR, TBDECAP and ETBASEND. List price is \$3.00.

#### 2. Maximum Order Level

\$500,000 Net per SIN Number.

Orders above \$500,000 Net are subject to the schedule requote procedure, but it is not mandatory.

Any orders of this size are negotiated between agency and Trendway.

3. Minimum Orders

\$100.00 list.

#### 4. Geographic Coverage

All states and District of Columbia.

#### 5. Point of Production

Holland, Michigan, Ottawa County.

#### 6. Pricing

Prices shown herein are list.

#### 7. Quantity Discounts (From List Price)

Quantity discount is determined after receipt of proper purchase order at Trendway's manufacturing address.

Purchase order required delivery date must reflect period of time from issuance to receipt of proper purchase order at Trendway's manufacturing address — Holland, MI.

#### Demountable Walls SIN 711-1

45 days ARO (Shipped within 30-45 day range)

55.0%
57.5%
60.5%
63.5%
66.5%
70.0%

#### **Upcharge for Not-Standard Panels**

For orders over \$15,000 list, if 50% or more of the order is less than 4' panels, an upcharge of 25% will be applied to that portion of the order.

#### 8. Prompt Payment Terms — Terms Apply to Product Only

2% 20 days, net 30 days.

Installation, design, and miscellaneous services at net 30 days.

#### 9a. Government Commercial Credit Card

Applicable.



**9b. Government Commercial Credit Card Payment Discount** Not applicable.

**10. Foreign Items** None.

**11a. Standard Delivery** Receipt of standard order 30 - 90 days.

#### 11b. Expedited Delivery

Contact Customer Care if expedited delivery is required.

#### 11c. Overnight and 2-day Delivery

The Schedule Customer may contact Trendway's Customer Care for overnight and 2-day delivery charges on existing orders.

Freight will be billed at actual cost.

#### **11d. Urgent Requirements**

When the Federal Supply Schedule contract delivery period does not meet the bona fide urgent delivery requirements of an ordering agency, agencies are encouraged, if time permits, to contact the Contractor for the purpose of obtaining accelerated delivery. The Contractor shall reply to the inquiry within 3 workdays after receipt. (Telephonic replies shall be confirmed by the Contractor in writing.) If the Contractor offers an accelerated delivery time acceptable to the ordering agency, any order(s) placed pursuant to the agreed upon accelerated delivery time frame shall be delivered within this shorter delivery time in accordance with all other terms and conditions of the contract.

#### 12. F.O.B.

Destination — Within 48 contiguous states and District of Columbia.

#### **13. Ordering Address**

Trendway Corporation P.O. Box 9016 Holland, Michigan 49422-9016

or

Trendway Corporation C/O Authorized Dealer Dealer Address Dealer City, State, Zip Code

#### 14. Payment Address

Trendway Corporation P.O. Box 9016 Holland, Michigan 49422-9016

or

Trendway Corporation P.O. Box 79001 Detroit, Michigan 48279-1439

#### **15. Export Packaging Charges** Not applicable.

United States Pricing and Planning | October 2006

#### 16. Government Commercial Credit Card Terms

Prompt payment terms do not apply. Accepted on orders up to \$25,000 government purchase price.

#### **17. Terms and Conditions of Rental, Maintenance and Repair** Not applicable.

# 18. Terms and Conditions of Installation

All installation services will be negotiated between the government ordering agency and the Trendway Corporation and/or authorized Trendway Representative. Installation must be separately listed and invoiced, as special item 711-95.

Terms are net 30 days.

# 19. Terms and Conditions of Repair Parts

Not applicable.

# 20. List of Service and Distribution Points

Trendway Corporation — Holland, Michigan.

#### 21. List of Participating Dealers

List provided in back of price book.

**22. Preventive Maintenance** Not applicable.

#### **Limited Lifetime Warranty**

Trendway Corporation warrants to the original purchaser that the products described in its price lists, sold after August 1, 2004 will be free from defects in materials and workmanship commencing with the date of initial purchase and continuing for as long as the original owner uses these products. This warranty provides limits on the following products:

	Systems	TrendWall	Seating
10 Year	Electrical Components		
5 Year	Drawer Slides Systems Textiles Finishes Electronic Ballasts	Systems Textiles Finishes	Multi-Purpose Seating Seating (Guest Side, Stacking Chairs)
3 Year	Veneer Magnetic Ballasts		Trim Arm Pads Surface Trends Foam
2 Year	Surface Trends	Surface Trends	
1 Year	Non Standard Product Personal Task Lighting	Non Standard Product	Non Standard Product
Not Covered	Light Bulbs Customer's Own Material	Customer's Own Material	Customer's Own Material

The following exceptions apply to all product lines:

- The Trendway warranty applies to normal three shift office use with exception of seating which is a single shift and a maximum weight limit of 250 lbs.
- Damage caused by improper treatment of the product including exposure to unusual environmental conditions (extreme climates, acids, and moisture)

This comprehensive warranty applies to all products installed by a Trendway authorized installer. Trendway will repair, or at its option, replace defective merchandise, free of charge, which, when used normally and pursuant to Trendway's published instructions, and applicable planning guide information, prove to be defective within the period stated. This remedy is expressly agreed to be exclusive as a condition of sale. No person is authorized to assume for Trendway any warranty liability, except as expressly set forth in this paragraph, or set forth in writing by an authorized officer of the company at its headquarters in Holland, Michigan.

Any and all labor charge backs must be pre-approved by Trendway's Customer Care Manager in writing.

This warranty does not apply to damage resulting from accident, alteration, transport, or misuse, as well as damage from normal wear and tear such as dents, nicks, scratches, fading and improper maintenance. Trendway employs quality measures to ensure color consistency in our products. However, due to the effects of light and other environmental factors, no guarantee can be made for an exact match to product in an existing installation.

Natural variations occurring in materials such as wood and leather are not considered defects, and Trendway does not warrant the matching of colors, grains, textures or colorfastness of these materials.

Trendway provides a three-year warranty on veneer products for quality and craftsmanship. Due to the natural properties of wood, the following are not covered under this warranty:

- Changes in wood color resulting from exposure to light or aging
- Natural color variation between wood veneer and solid wood pieces
- Natural color variation resulting form veneer lay-up
- Natural variation in wood grain or the presence of character marks
- Normal wear and tear
- Exact matching to swatch cards

Trendway makes no warranty to purchasers who acquire products for personal, family, or household purposes, or to purchasers acquiring the product other than directly from Trendway Corporation, its authorized dealers, or others who are specifically authorized by Trendway to sell such products. Trendway's liability with respect to its products shall not exceed that expressly set forth above irrespective of the theory upon which a claim might be based, including negligence. Under no circumstances shall Trendway be liable for incidental or consequential damages. Original product label must be attached to the product in question.

The warranty period is not interrupted or prolonged by the performance of a service under the terms of the warranty. There are no other warranties except as expressly set forth above, either express or implied, including any warranty of design, merchantability or fitness for any purpose.

This warranty supersedes all previously printed Trendway warranties.

# Sample Order Form

		OF	DER F		IES OR SEF	RVICES			PAG	GE	OF	PAGES
IMPORTANT: I	Mark all p	ackages and paper	s with o	contract and/	or numbers.				-			
DATE OF ORDER		CONTRACT NO.			ORDER NO.			REQUI	SITION	V/REFERENCE	NO.	
1 8-1-200	)1			_	3 10 -	000						
SSUING OFFICE	Address corresp				SHIP TO: (Cons.	ignee and address,	ZIP Code)					
4 gsa					5 GSA							
1 Town	Street					1 Street						
City, S	State, Zi	p			City,	State, Zip	ç					
Name an	nd Teleph	one Number			Name a	and Telepho	one Numb	er				
O: CONTRACTOR	(Name, addr	ress and ZIP Code)			•		TYPE OF	ORDER				
6a Trendwa	y Corpor	ation						A. PURCH	ASE-	-Reference yo	our	
Р.О. Во								Please fu	rnisht	the following c	on the terms and co	nditions
Holland	l, MI 494	22-9016					s	pecified	on bo	th sides of this	s order and on the a	attached sheets,
	or									er authority of	ndicated. This purch	lase is
									EDV	Except for hill	ing instructions on	the reverse
UN	y Corpor						<sup></sup> t	his deliv	ery or	der is subject	ing instructions on to instructions cont	ained on this
c/o Aut	horized	Dealer									ssued subject to the bered contract.	e terms and
ACCOUNTING AND	APPROPRI	ATION DATA			REQUISITIONI	NG OFFICE	. <u> </u>					
						ACCIEICATION	(Charle	abui-t. 1	(ac1)			
					BUSINESS CL		(Check appr THER	opriate box	.[es])	DIS-		
						<u>п</u> т	HAN		Г	ADVAN-		
							MALL					IED
F.O.B. POINT 7			GOVEN	INMENT NO.		DELIVER TO ON OR BEFO		NT		DISCOL	JNT TERMS	
PLACE OF INSPECT		CCEPTANCE	-			8				9		
							0 date				Net 30 Days	8
				(Se	e reverse for Reje	ctions)				1		
	1					,	QUANT			UNIT		QUANTITY
ITEM NO. (A)		5		OR SERVICES B)			ORDEF (C)		JNIT (D)	PRICE (E)	AMOUNT (F)	ACCEPTED (G)
									_			
1	10	One lot of Trendw					13 1			14 \$000	15 \$000	
		See attached spec	ificati	ons								
2	11	Design					2	hrs		\$000	\$000	
3	12	Installation					1			\$000	\$000	
	20	Remit Payment to:										
		Trendway Corp			endway Corpo							
		P.O. Box 9016 Holland, MI 4			D. Box 79001 troit, MI 48							
		Hi 4		Del	MI 40							
	SHIPPING	POINT		GROSS SHIPPIN	IG WEIGHT		INVOICE	NO.			1	(H) TOT. (Con
SEE BILLING INSTRUCTIONS		DICE TO: (Include ZIP Code,										pages
ON REVERSE				Stato 7:-							<b>16</b> \$000	GRAND
		SA, 3 Town Street,	city,	state, 21p			1				16 \$000	TOTAL
INITED STATES OF BY (Signal		18 Contractio	ng Offi	cer signatu	re and telep	hone no.		1		John Doe, ORDERING OF	Department Ma	nager
SN 7540_01_152_8	8083			50347-101				JATAC	inte/	UNDERING OF	OPTION	IAL FORM 347 (10-83) bed by GSA
											FAR (48	bed by GSA I CFR) 53.213 (e)

# Contract Information

- 1 Order Date
- 2 Contract Number
- 3 Order Number
- 4 Issuing Office: Requester Name and Telephone Number
- 5 Shipping Address: Contact Name and Telephone Number
- 6 Contractor:
- a) Trendway Corporation P.O. Box 9016 Holland, MI 49422-9016 or
  b) Trendway Corporation C/O Authorized Dealer

If (b) Remit to must be on PO

- 7 FOB Destination
- 8 ARO Date (Purchase order required delivery date must reflect period of time from issuance to receipt at Trendway's Manufacturing address in Holland, MI.)
- 9 Terms: 2% 20, Net 30
- 10 Complete Product Description, including SIN Number, Style Number, all applicable surface materials
- 11 Separate Line for Design (\$50.00/Hour)
- 12 Separate Line for Installation (Installation must be billed through Trendway unless the agency is doing their own. If no installation is required, or if the agency is doing their own, this **must** be stated on the purchase order.)
- 13 Quantity Ordered
- 14 Individual Unit Price
- 15 Amount (Quantity x Unit Price)
- 16 Total Cost
- 17 Invoice Address
- 18 Authorized Contracting Officer Signature and Telephone Number
- 19 Authorized Contracting Officer Name and Title (typed)
- 20 Please note on order that all invoice payments must be sent to:

Trendway Corporation P.O. Box 9016 Holland, MI 49422-9016

Trendway Corporation P.O. Box 79001 Detroit, MI 48279-1439

or

MasterCa		,	- CONTRACT INFORMATION
	Phone	<b>Trendway C</b> 13467 Quincy Stre Holland, MI 1-800-893-8115 Fax 1-8	eet, P.O. Box 9016
		Credit Card Verificati	on/Authorization Form
			2
3			Order Date:
		- <u></u>	Expiration Date:
i			7
rint Name:			Phone #:
6			8
5			Order Total:
9 GSA Contract #:			10 Card Type: Visa 🔲 Mastercard 🔲
11 Cardholder Billing Ac		(if applicable)	
	City _		
	State _	Zip	
12 Shipping Address:	_		
	City _		
13	State _	Zip	
13			

Order verification form must be completed and submitted to Trendway along with listing of products and services. Please copy the form on the following page, or contact the dealer or Trendway direct for a clean copy. All information is necessary before order will be processed.

- **1** Base submitting order
- 2 Date of submittal
- 3 MasterCard/Visa card number
- 4 Date of expiration

- 5 Printed name of authorized buyer
- 6 Signature of authorized buyer
  - 7 Phone number of authorized buyer
  - 8 Order total (product & services)
- 9 GSA Contract #
- 10 Card type
- 11 Cardholder's billing address
- 12 Shipping address
- 13 Any special instructions

Should any of the information be missing, the form will be faxed to agency to complete.



# Trendway Customer Service – CONTRACT INFORMATION

MasterC		13467 Quir	nd, MI 4942	P.O. Box 9016 22-9016		8121	
		Credit Card Ve	rification/A	Authorization	Form		
Ordering Agency:				Order Date:			
Card #:				Expiration D	ate:		
Print Name:				Phone #:			
Signature:				Order Total:			
		(if applicable)		Card Type:	Visa 🗌	Mastercard	
	- Citv						
Shipping Address:	-						
	_ City _						
Special Instructions:							

The above credit card will be charged upon order shipment unless otherwise noted in "Special Instructions".

Trendway Corporation hereby acknowledges that the signature above denotes authorization to charge the referenced account for payment of this specific order. Charges to the above account will NOT exceed the agreed upon order total. Trendway Corporation also acknowledges that additional charges will NOT be made unless additional written authorization is received and specified on this or a subsequent Credit Card Verification/Authorization Form.

Trendway Customer Service Phone 1-800-893-8115 Fax 1-800-893-8118 or 1-800-893-8121 www.trendway.com

# **Contract Sales Order Checklist**



Trendway GSA / State Contract Dealers

#### The following is a list of information required on each GSA/State Contract order.

- □ Correct Contract Number on order (Trendway's GSA number GS-29F-0165G or State contract number)
- □ Vendor name: Trendway listed exclusively on first line (unless Trendway's address is listed)
- □ Installation listed on PO or attached specification sheets (GSA required only) (or comment about Agency doing their own or bidding separately)
- □ SIN numbers listed separately on PO or attached specification sheet (GSA only)
- □ Correct part numbers with complete color choices
- □ Pricing correct
- □ Delivery date possible
- □ Permission to split ship/split invoice if applicable
- □ Open Market items identified on PO or attached specification sheet (GSA only)
- □ Bill to and Ship to addresses must be listed on PO (changes must be authorized by Agency)
- □ Remit to address on PO (Unless Trendway's address is listed in Contractor/Vendor block)

The following is additional information needs to be included on the PO or on a cover sheet with the order before we will be able to enter the order in our system. Missing information could result in a later ship date.

#### **Colors:**

Fabric _		Laminate					
Flipper door		Edge					
Tackboard		Accent					
Trim _		Glaze col	or				
Vinyl		Upholster					
For TrendWa	ll: number	or needs to	be quoted: 🗌 Yes				
			ments				
Other options motions availabl	nust also be listed, such as e.	grommet location	ns, options on chair	s, or any other			
Call	hours before delivery.	🖵 Xpress	다 30-45 days	다 46-90 days			
Contact Name		Nu	mber				
Requested ship	date	Requested	delivery date				
Additional comr	nents:						

# Pricing Procedures and Policies

#### 1. Prices

Prices shown in this price list are F.O.B. destination, freight prepaid, in the contiguous United States.

Pricing for shipments outside the contiguous United States will be based on the port of departure. Freight will be prepaid to port of departure.

List prices shown include Trendway specified freight cost on all orders.

#### PRICING BY THE LINEAL FOOT

Trendway provides the service of figuring for you the widths of panels and hardware needed for a TrendWall panel installation. However, for estimating purposes, you will want to be able to calculate the pricing of the installation for yourself.

TrendWall panels are quoted by the lineal foot rather than by each individual panel. However, the acknowledgment will be priced per panel. Add the number of lineal feet through the walls of each office. This lineal footage includes doors and glazed panel frames. Remember these amounts of lineal footage:

#### Door Panel and Frame — 4' (1219) lineal

The example office (Page 4, Figure 2) shows 50 (15m) lineal feet. Price the lineal feet according to the type of panel used. In the TrendWall panel pricing charts, there are several types of coverings and two basic types of panels: solid or glazed. Multiply the lineal feet of each type of panel specified by the per-foot charge shown in the charts.

Now add the listed upcharges for the door. Also add other upcharges such as Component Mounting Kits and Electrical Components. Remember that Trendway will figure these charges for you. Lineal pricing is for your own purposes of estimation.

#### Dimensions are followed by the metric equivalent in millimeters. The abbreviation for millimeter (mm) is deleted. For example: Pass-Through Module is available 48" (1219) wide.

#### PRICING DETAILS

#### a. Standard Width Modules

Lineal foot pricing is based on the maximum usage of "Standard width 4'(1219) modules". Contact your Customer Care representative for the additional cost to manufacture non-standard module widths.

#### b. Unfinished Panels and COM

No credit is provided for Customer's Own Material.

COM fabric or vinyl pricing see page 12. Customer supplies material. Approval subject to prior testing.

Contact Customer Care for unfinished panel pricing.

#### c. Trim Colors

All trim parts, steel or vinyl, can be specified in all trim colors for the standard price. (Note: For product integration planning purposes, Choices open plan components are not available in Dawn Gray.)

Special trim colors (painted surfaces only) are available for a 10% upcharge.

#### d. Pilasters

On Vinyl Panels, specify any standard vinyl color. For fabric, specify any fabric color listed.

#### e. Panels Only

Orders for Panels only (without hardware or trim) may deduct 5% from list price.

#### f. Panels and Pilasters only

Orders for Panels and Pilasters only (without hardware or trim) may deduct 2% from list price.

#### g. Obsolete Fabrics or Vinyls

Obsolete fabrics and vinyls (if available from the manufacturer) are available for an additional 10% of the panel list price.

#### h. Glass

Glazed Panels contain the "frame" for the glass, **however**, the glass must be purchased locally.

# Glass is not included in the product price.

#### i. Cartoning

The prices do not include cartoning. If cartoning is required, please add \$10.00 to list price per lineal footage of product required.

Trendway will package product as required for LTL shipment. Cartoning as referenced here is typically for panels going into storage for a period of time, and client asks for this additional protection.

#### 2. Order Placement

Trendway Corporation requires all orders to be submitted in writing, or electric transfer to assure completeness and avoid errors and duplications. To expedite your order call Customer Care direct at 1-800-893-8115, or Fax 1-800-893-8121. Minimum order must be \$100.00 list.

### 3. Confirmation

Upon receiving an order, Trendway Corporation will send an acknowledgement with exact pricing information and scheduled shipping date to dealer. Acknowledgements should be checked carefully by Dealer to ensure that order is correct. Order will be processed as acknowledged.

United States Pricing and Planning October 2006

#### 4. Lead Times

Trendway Corporation reserves the right to alter lead times as demand for products fluctuates. Stated lead times begin after an order is entered and scheduled. Shipments are subject to product availability. Special products and larger orders may extend lead times. Please contact your Customer Care representative 1-800-893-8115 for exact lead times on orders over \$250,000 list.

#### 5. Order Changes

To change an order, the customer must call Trendway Customer Care 1-800-893-8115 for order status. If approved, the customer must confirm the changes in writing to Trendway Corporation. Customer agrees to accept any and all charges involved in altering an order. This includes payment, determined by Trendway, for product already in production. Changes in orders also may result in delayed shipments.

#### 6. Cancellation

All cancellations must be approved by Trendway Corporation. Orders in production cannot be cancelled without incurring substantial or full purchase price. Customer shall agree to accept any and all charges involved in the cancellation transaction, as determined by Trendway. Non-standard items may not be cancelled.

#### 7. Customer's Own Material (COM)

The Trendway COM program allows customers to use special materials. By complying with the COM testing for manufacturability procedure in the steps below, Trendway will be able to identify if your material is appropriate for application to the products you specify.

To comply with the COM process, please follow these steps:

- 1. Select the COM fabric.
- 2. Check first with www.trendealer.com/ COM Library, to determine if this material has already passed testing for manufacturability on the intended product.
- 3. If the material is pre-approved in the COM Library, customer must submit a *COM Guideline Form* (available on www.trendealer.com or from a Trendway Customer Care Representative).

# Pricing Procedures and Policies

4. If the material requested is not in the COM Library, customer must submit a COM Request Form on-line at www.trendealer.com, send a sample of the COM material (see Test Yardage Requirements below), and include a list of Trendway product numbers designated for the COM application. Fabric sample should include fabric name, pattern number and color, manufacturer, direction fabric should be applied, and Control # from the COM Request From response.

#### 5. Ship COM samples to:

U.S. Mail Shipment: Customer Care Trendway Corporation P.O. Box 9016 Holland, MI 49422-9016

UPS, FedEx Shipment: Customer Care Trendway Corporation 13467 Quincy Street Holland, MI 49424

 You will be notified within five working days by Trendway, whether your COM has been approved or disapproved for application.

# TEST YARDAGE REQUIREMENTSTrendWall4 yd.

NOTE: Most fabric houses have a oneyard minimum or an upcharge on less than one-yard cuts.

NOTE: All COM applications are priced at Grade 1 or Grade A.

If Buyer desires to use his own material in the production of Trendway's products, it is necessary to obtain the prior written consent of Trendway. Material provided by the Buyer shall be shipped to seller, freight prepaid, and all risk of loss or damage shall remain with Buyer. Buyer must assume responsibility for any spoilage that takes place in the course of processing or during transportation. Buyer hereby holds Trendway harmless against any and all claims for loss, liability, injury, or damage arising from use of customer material; and Buyer takes full responsibility for performance and quality of customer material. Buyer should also be aware that Buyerfurnished materials may not qualify for UL Listing or meet fire codes.

#### 8. Delays

Trendway shall not be liable for loss or damage due to delay in manufacturing or delivery resulting from any cause beyond Trendway's reasonable control, including, but not limited to compliance with any regulations, orders, or instructions of any federal, state or municipal government, or any department or agency thereof, acts of God, act or omissions of Buyer, act of civil or military authority, fires, strikes, factory shutdowns or alterations, embargoes, war, riot, delays in transportation or inability due to causes beyond Trendway's reasonable control to obtain necessary labor, manufacturing facilities, or material from Trendway's usual sources. In no event shall Trendway be liable for special or consequential damages for any delay for any cause.

#### 9. Postponement of Delivery

If unforeseen circumstances occur, Trendway Corporation may postpone delivery of ordered products. Customer will be notified when such postponement occurs.

#### 10. Storage

When shipment is delayed by the Buyer, Trendway reserves the right to place the goods in storage at customer's risk and cost. Trendway charges ¼ of 1% list price per week to cover storage. All terms and conditions of the sale, including but not limited to invoicing and payment, will continue as if the product had been shipped to a Buyer specified destination; except that title remains with Trendway and that Trendway reserves the right to modify payment terms to assure recovery of any additional cost incurred.

#### 11. Transportation

All orders shipped to any destination within the 48 contiguous states will be F.O.B. destination. Trendway will determine the method and agency of transportation to be used.

Customer directed or expedited shipments (Air Freight, Federal Express, etc.) will be prepaid and billed at actual cost.

The customer or authorized representative is responsible for noting any freight damage or shortage on the freight bill of lading at time of delivery and must notify Trendway within five (5) days of delivery day of any such damage or shortage. Assistance in a concealed damage claim on an F.O.B. Destination shipment will be provided by Trendway only if the product has been immediately unpacked and both the carrier and Trendway have been promptly notified of resultant damage so the proper inspection can be made.

Furniture Systems and Work Station Cluster products will be shipped in cartons unless otherwise specified by customer or determined unnecessary by Trendway, in which event, customer will be notified.

Truckload deliveries that are requested to deliver on weekends, Holidays or after 5:00 pm on Friday's will have an additional charge of \$450 per truck.

#### Shipping Note:

Trendway strives to minimize packaging to help the environment and to make installations faster and cleaner.

Trendway ships products using various packaging methods based upon the product type and shipping method (full truck vs. LTL), all of which are designed to provide protection for the product while minimizing packaging materials.

Trendway tests packaging designs to ensure their effectiveness.

#### 12. Damaged Materials

Trendway Corporation is not responsible for shipped products when the common carrier is in receipt of the material. Trendway expects all customers to thoroughly inspect orders on receipt regardless of point of delivery. Clear receipt should not be given on the material until it has been checked for damage in transit. All claims for noted damaged material must be made by the customer to Trendway Customer Care.

Concealed damage or damage not noted at time of delivery shall be made by the customer to the common carrier within 15 days after receipt. Trendway assumes no liability for such damages.

#### 13. Product Usage and Compliances

Buyer assumes full responsibility for the application of Trendway's product to Buyer's use, and compliance with Trendway installation instructions and load restrictions. Compliance to local code restrictions regarding fire, electrical and building codes are the responsibility of the customer or his authorized agent.

#### 14. Post Delivery Assistance

Installation and servicing of Trendway products are normally handled directly by Trendway authorized dealers. When this is not possible, assistance is available by calling Trendway's Customer Care Department, Holland, Michigan, 1-800-893-8115.

# Pricing Procedures and Policies

#### 15. Returned Goods

As a basic policy, Trendway does not accept returned material because most items are manufactured per order and are not in stock at the factory. If material is authorized for return because of Trendway error, shipment may be made freight collect. Any other goods for which Trendway does authorize a return will be sent prepaid and a restocking charge of 20-25% will apply. **To receive authorization to return goods, please contact Trendway's Customer Care Department 1-800-893-8115.** 

All Returned Goods Authorizations expire ninety (90) days from date of issue. Any product returned after 90 days will be refused and returned to sender collect.

Electrical components, non-standard items, Xpress<sup>®</sup> products, and fabriccovered goods may not be returned. Replacement products will be billed to you with credit being issued upon return of the product in good condition. All goods returned must be in the original Trendway packing cartons. Goods will be inspected for damage upon return. No credit will be issued for goods which are damaged. As a general statement of policy, return authorization will not be issued for items unless they are Trendway stock items.

#### 16. Key-Alike Option

The key-alike option is available on all orders. Contact Trendway Customer Care at 1-800-893-8115 for more information.

#### 17. Special Marking or Tagging

Special tagging is available on all orders free of charge. Trendway suggests this option to simplify the staging and installation of product. **Tag designations must be specified at the time an order is placed.** 


#### TRENDWALL MOVEABLE WALLS

TrendWall panels are the first floor-toceiling panels to integrate fully with the open plan office. With the use of the TrendWall Straight and Corner Component Mounting Rails, Choices and Contrada components can be mounted to ceiling height panels in the same manner as the open plan system. This compatibility offers the privacy of floor-to-ceiling panels with the flexibility of open plan components.

Because TrendWall panels are planned and priced by the lineal foot, all standard trim pieces and connectors are automatically included in the price. Panels are shipped complete. Base covers, floor plates and crown are shipped in 6' (1829) or 12' (3658) lengths which may be field trimmed for a clean, permanent appearance. When a corner or end condition is specified, Trendway includes all needed trim kits.

### **General Information**

Electrical and communications needs can be channeled through wireways located between panels and at the base of each panel. When TrendWall POWERPAC<sup>®</sup> Electrical is specified, Trendway will plan and include the electrical components and the optional pilaster covers with switch or receptacle punchouts.

#### PANEL TYPES

#### Vinyl Panels

Vinyl surfaced TrendWall panels have welded steel frames with vinyl laminated to gypsum surfaces. The core is filled with therma-fiber. The Vinyl Panel provides an attractive, easily maintained panel to meet any layout requirement.

Vinyl Panels are available in a wide range of solid colors and simulated wood grains.

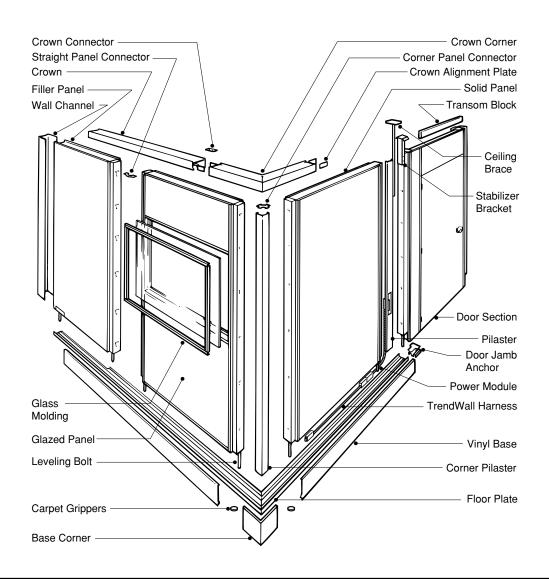
#### Fabric Panels

Fabric Panels are made with the same construction as the Vinyl Panels. The surface is laminated with fabric. They are available in five fabric grades and a wide variety of colors.

#### Vinyl/Fabric Panels

Vinyl/Fabric Panels offer the advantages of the durability of vinyl on one side of the panel and aesthetics of fabric on the other. A typical application would be a shared wall between a storage room and an executive office, with the fabric side facing the office. These panels are available in the full range of vinyls and fabrics.

#### Figure 1



#### Glazed Panels — Hi Light, Full Light, Full Light to Door Height and Window Light

All Glazed Panels have steel frame construction and are available in vinyl or fabric surfaces. Panels are shipped without glass but include an extruded vinyl molding designed to accommodate glass thickness of ¼" (6).

The Hi Light Panel has an opening starting at the 6'8" (2032) or 7' (2134) door height and extending to the crown. The Full Light Panel has an opening that extends from just above the base to the crown. The Full Light to Door Height Panel has an opening that starts at just above the base but only extends to door height 6'8" (2032) and 7' (2134). The Window Light Panel has a standard opening which starts at 42" (1067) above the floor and extends to door height. Optional sized openings are available and should be specified on the order form. You should contact your local glass supplier for the proper type of glass to be used for your application. Trendway recommends the purchase of safety glass.

#### **Door Panels**

Door Panels are available in 4' (1219) widths with vinyl or fabric surfaced side panels. Standard doors are vinyl surfaced, 3' (914) by 6'8" (2032) or 7' (2134) by 13/4" (44)-thick hollow core. Door Panels are shipped with doors pre-hung in steel jambs with hinges and Lever Passage set. Six standard door styles are available: Flush, Flush with Standard Louver, Half Light, Half Light with Louver, Vision Light, or solid core door with Full Light (glass not included in any door). Optional doors and hardware may be specified by contacting Trendway Customer Care at 1-800-893-8115. Doors and Transoms are also available in special finishes.

When figuring price, add the door panel width to the total footage. The price of the door will be added as an upcharge.

#### Wall Filler Panels

Wall Filler Panels are available to compensate for uneven wall conditions without shimming. A wall filler panel has a vinyl or fabric surface laminated to a core of foam and gypsum. The filler panel is placed at the end of a run of panels that abuts a fixed wall. Because one end of the panel can be easily field trimmed, it can compensate for inexact measurements or uneven wall conditions.

# **General Information**

#### PANEL CONNECTIONS

The TrendWall Panel System has onepiece connectors that slide into slots in the panel's side rails. Connectors are designed to accommodate the laying-in of electrical and communications wiring while still allowing the removal of the panel without disturbing the wiring. All panels are shipped with the connectors required for attaching one panel to another.

Corner Connectors will be included for each corner condition that is specified in the panel layout. If the layout requires angles other than 180° or 90°, you can specify the angle required on the order form. Where special requirements are needed, you should send a copy of the layout along with your order, noting the areas requiring special conditions. There will be an extra charge for these special conditions.

Extended and Half-Extended Corner Connectors are required for use with Corner Component Mounting Rails.

#### Pilasters

Pilasters are available in Standard or Enhanced styles and are designed to snap into place between panels to conceal the panel connectors and wiring. Panels include two matching pilasters, one for each side of the panel. Optional factory modification to pilasters is available to accommodate switches, duplex receptacles and slots for component mounting. Pilasters are available in all vinyl finishes and all fabric colors.

#### **Component Mounting Kits**

Straight Component Mounting Kits are double-slotted rails which attach between TrendWall panels in a straight-line condition to accept **Trendway open plan systems components. Do not use with Cornice High Panels or Ceiling Filler Panels.** Each slotted rail contains 2 vertical rows of  $\frac{9}{16}$ " (14) slots on 1" (25) centers up to a height of 84" (2134). These slots allow two component end panels to be hung side-by-side on the same bracket. You will need two mounting kits to hang one component. However, you can hang two components side-by-side by using three mounting kits.

Corner Component Mounting Rails attach to the end of a panel in three- and fourway corner conditions to permit the hanging of systems components into the corner.

Pilasters may be slit on site in the exact location where you wish to put the component. Trendway offers pre-slotting to facilitate installations.

#### **Crown and Vinyl Base**

Trendway provides the service of figuring the trim pieces and vinyl base required for all straight line or corner conditions that are indicated in the layout. These trim, Vinyl Base, and Crown are included in the price and are shipped with the panels. Crown and Vinyl Base are shipped in 6' (1829) or 12' (3658) lengths and must be trimmed at the site if necessary. Crown Corners are pre-formed.

#### **ELECTRICAL COMPONENTS**

#### **Power Modules**

Power Modules are available in three styles to bring power access to the area between the panels at varying heights. One end has a connector for attachment to Pass-Through Harnesses and the other end has a distribution block to accept Power Duplexes, one on each side.

#### **Power Duplexes**

The Power Duplex plugs into the distribution block on the Power Module to access the power circuit. Each Power Duplex is clearly marked for Circuit I, II, III or IV $\Delta$  access. Circuit IV $\Delta$  has an orange numeral and delta symbol ( $\Delta$ ) to indicate it accesses the dedicated circuit.

#### **Base Feeds**

The Base Feed plugs into the distribution block on the Power Module to feed power from the building's electrical system. The EBFH Base Feed plugs into the end of a Power Harness within the panel's base raceway.

#### Top Feed

The CFTP Ceiling Feed supplies power from the ceiling to the distribution block on the Power Module.

#### **Pass-Through Harnesses**

Pass-Through Harnesses bring power from a feed point to a distribution point at a Power Module. Harnesses are available in lengths from 24" (610) to 141" (3581) in 3" (76) increments.

# Electrical boxes for hardwire and switch patch:

- Appleton M1-250
- Bowers 1-MBS
- Raco 690
- Steel City GW-125-C
- or equivalent

With a knowledge of the TrendWall product offering, you can now begin to plan your space.

# If you are working with an existing space, you must make an on-site inspection to determine the ceiling height. This is probably the most important step in the design phase. TrendWall panels have 3/4" (19) adjustment upward and 3/4" (19) adjustment downward.

Panels are available in three standard heights of 8' (2438), 9' (2743) and 10' (3048) for floor-to-ceiling applications. However, if your requirements call for a panel of 7'2" (2184) for cornice height installations, you can specify that size and use the 8' (2438) panel price.

The area into which the Crown is attached must be sound. When installing into a suspended ceiling, the Crown is screwed into the metal "T" frames with self-tapping screws.

There are many physical characteristics of a building that can be critical to the development of your space plan. Besides the ceiling height, there are windows, columns, doors, elevators, light fixtures, sprinklers and ductwork. Also, observe interior finishes and floor construction and record all of this data on your first trip to the job site to save on return trips.

Trendway will assist in developing your space planning, figuring the panel widths and types of hardware needed. All you need to do is determine the size of the office and the requirements of the individual in the space. Do this by surveying departments or individuals to find the equipment and amount of work area required. This will determine the filing, work surface storage and special equipment needs of each office. This information should be provided to Trendway; then Trendway can assist in developing the final space plan.

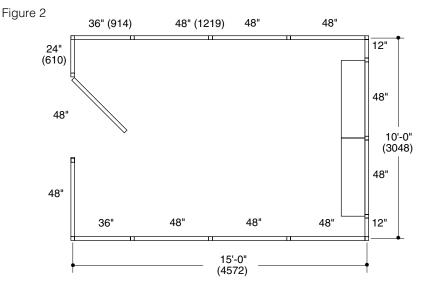
#### **TrendWall Office Layout**

When designing your layout, it is best to work in standard dimensions of even footage. An example is shown in the sample layout (Figure 2): 15' (4572) by 10' (3048).

An important consideration is the cost of the different panel types and sizes. The most cost-efficient size is the 4' (1219)wide panel (see "Panel Pricing"). It takes less time to install 12 lineal feet of 4' (1219) panels than 12 lineal feet of 2' (610) panels. Also, for future changes, standard width panel modules will make modifications easier.

The first step is to measure the perimeter dimension of the space to be enclosed. Be sure to measure through door





sections and glazed panels. This represents the total footage of TrendWall panels required. The individual cost of the door is an added upcharge to the footage price.

Panel widths are based on center-tocenter of the connection device so there is no addition of width in a straight line connection. TrendWall panels are 2¾" (70) thick. Half this thickness 1¾" (35) must be added to the length of the panel run for an outside dimension, or subtracted for an inside dimension when panels are joined in a 90° corner condition (Figure 3).

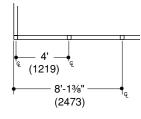
Once you have decided the amount of space and the components desired, Trendway will figure the widths of panels needed to achieve your office plan. Notice that we have used two 4' (1219)wide panels to accommodate the Lateral Files side-to-side (Figure 2). 1' (305)-wide panels on either end of that wall make up the rest of the 10' (3048) width and center the components on the wall. Minimum width panel available is 6" (152).

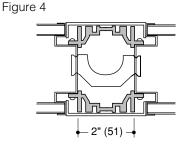
#### **Component Planning**

TrendWall panels provide for the hanging of Trendway's Choices and Contrada components. Two types of component mounting are available, one for attachment between panels in a straight line condition and one for corner conditions. **Both are intended only for floor-to-ceiling panels.** 

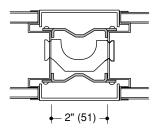
Component Mounting Kits are used for Straight Panel conditions and attach between panels without adding to the panel run width. Component Mounting Kits contain two vertical rows of slots to 84" (2134) high. Two kits are required to hang one component. Two components can be hung side-by-side on three Mounting Kits (Figures 2 and 4).

Figure 3





**Choices Mounting Rails** 



Contrada Mounting Rails

# **Space Planning**

Corner Component Mounting Rails attach Figure 6 to the ends of panels at 90° corners in two- and three-way conditions to allow the hanging of Trendway components.

Corner Component Mounting Rails are used with extended or half-extended panel connectors. Extended Connectors add 1%" (35) to a corner condition in both directions. Half-extended connectors add 1%" (35) in the direction of the extended end (Figure 5). Because of this added width to a panel run, you must use Extended Panel Connectors in all corners within an office or group of attached offices when Corner Component Mounting Rails are used (Figure 6).

51/2" (1400)

Extended 3-Way Condition

Choices

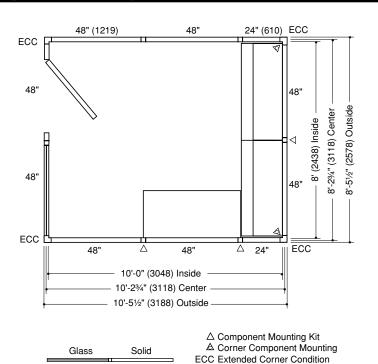
13/8" (35)

1%" (35)

Figure 5

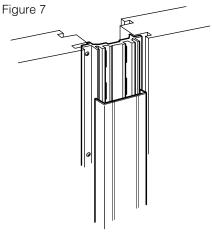
1%" (35)

13/8" (35)

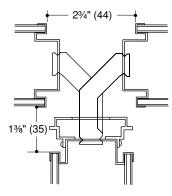


# Component Mounting Rail Load Capacities

- Hanging Work Surfaces up to and including 48" (1219) wide: Up to 24" (610) deep maximum — 4.5 pounds (2kg) per linear inch (25), uniformly distributed.
- Hanging Work Surfaces over 48" (1219) up to and including 72" (1829) wide: Require three work surface supports up to 24" (610) deep — 4.5 pounds (2kg) per linear inch (25), uniformly distributed.
- 3. Greater than 24" (610)-deep work surface must be floor supported.



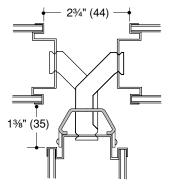




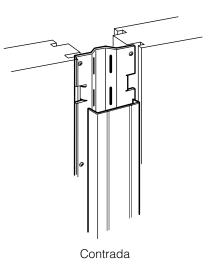
Extended 3-Way Condition

Contrada

Half Extended 3-Way Condition Choices



Half Extended 3-Way Condition Contrada



#### **ELECTRICAL PLANNING**

#### POWERPAC<sup>®</sup> Electrical

The TrendWall POWERPAC<sup>®</sup> 8 Wire Electrical System offers the power and flexibility of four circuits, one with a dedicated neutral and ground.

The TrendWall electrical system is routed through the base wireway and up or down through the connections between panels. Power is distributed from panel-to-panel or a run of panels by the use of Pass-Through Harnesses. Pass-Through Harnesses are available in lengths of 24" (610) to 141" (3581) in 3" (76) increments. Power Modules are plugged into the Pass-Through Harnesses to provide power to the plug-in duplex receptacles. The EBFH Base Feed plugs into the end of a Pass-Through Harness within the panel's base raceway. The CFTP Ceiling Feed supplies power from the ceiling to the distribution block on the Power Module

Power Modules are available in two heights; 14" (356) on-center from the floor for standard height and 32" (813) on-center from the floor for work height access above a work surface. An optional work height adapter is available to extend power from a standard height module to work height. Power Modules attach between panels in standard width Straight Connections only. They will not attach in extended conditions.

Figure 8

# **Space Planning**

#### **Hardwire Option**

TrendWall Panels can be hardwired, if required, by routing conduit through the base wireways and run either up or down through the connections between panels. Electrical outlets and switches are mounted in junction boxes attached to the conduit.

Switches and receptacles are accessed through punchouts in the pilasters. Pilasters are available with a switch punchout located 45" (1143) on-center from the floor. If switches are to be back-to-back on a pilaster, one must be specified with a punchout located at least 5%" (137) above or below the other punchout. The same would be required for a receptacle punchout. Receptacle punchouts are located 12" (305) on-center above the floor for Hardwire, and 14" (356) for modular.

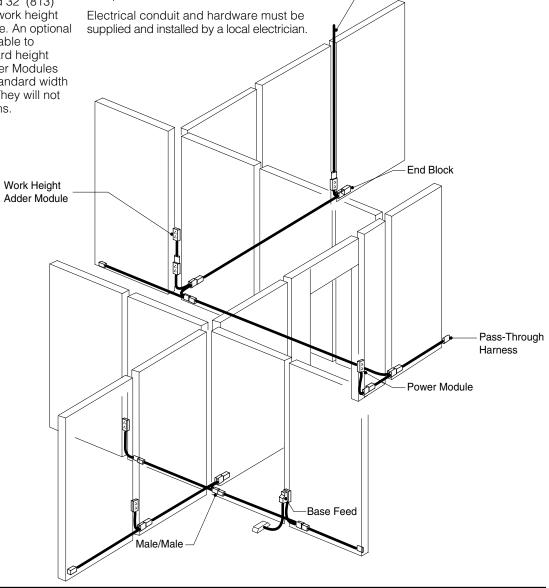
Electrical boxes are not included, however, Trendway recommends the use of one of the following: Appleton M1-250, Bowers 1-MBS, Raco 690, Steel City GW-125-C or equivalent.

#### Planning Summary

These steps outline the planning process:

- Measure the ceiling height throughout the space to be sure of ordering the correct panel height.
- 2. Measure area to be enclosed by TrendWall, including door and glazed panels.
- 3. Plan components, doors, and optional panels to meet requirements of each office.
- 4. Develop elevations of each office, showing placement of components, doors, etc.
- 5. Develop an electrical layout to show the placement of electrical switches, receptacles, etc.
- 6. Trendway will figure widths of panels, hardware needed and POWERPAC electrical components. Plans will be returned to you for confirmation.

Ceiling Feed



#### **Surface Material Program**

The Trendway Surface Material program includes a broad selection of coordinated fabric, laminate and trim finish options. Additionally, Trendway offers a Customer's Own Material (COM) program to allow customers to further personalize their work stations. The following sections describe the Trendway Surface Materials vocabulary.

#### **Standard Program**

Trendway's Standard program of timeless fabrics and vinyls is recommended for corporate standards programs. These fabrics are carded, swatched and stocked by Trendway. All Standard fabrics have been tested on Trendway Panels to ASTM E-84. Refer to individual panels for fire rating classifications.

#### Surface Trends

Trendway's Surface Trends program is an evolving collection of fabrics, vinyls, and laminates, and are designated by the symbol. Influenced and kept up to date by emerging trends, the typical life span in this program is one to three years. Items no longer available through Trendway may still be available for purchase directly through the supplier. Materials in this program comply, and in many cases exceed the industry standards for quality and performance. Surface Trends panel fabrics have not been tested on Trendway Panels to ASTM E-84. Panel fabrics in the program are listed as part of the UL recognized component program.

#### Terratex®

Terratex is an Interface Fabrics brand designating fabrics that are made from 100% recycled or compostable material using increasingly sustainable manufacturing practices to produce a high-quality product that is recyclable at the end of its useful life. For more information, go to www.terratex.com.

#### СОМ

Customer's Own Material program allows customers to select and specify their own fabric or laminate on Trendway product. All COM applications are priced at vinyl cost. For detailed information, see COM in the Pricing, Procedures and Policies section in the back of the price book.

#### **Pre-Approved COM**

Select from popular COM fabrics preapproved by Trendway. Customers are able to search the COM library on www.trendealer.com for fabrics and specific applications that have passed manufacturability testing on Trendway product.

#### **Surface Materials**

#### HOW TO ORDER SAMPLES

#### **Binder Cards**

Standard and Surface Trends binder cards are available through Trendway fulfillment. Call 1-800-968-5344, ext. 1.

#### **Standard Program Samples**

Samples of fabrics and finishes in 3x3 and 9x9 sizes are available through Trendway fulfillment. Call 1-800-968-5344, ext. 1.

#### **Surface Trends Samples**

Surface Trends samples must be ordered directly through the supplier.

Contact information is listed below. Reference the pattern name and color along with the supplier part number on the back of your binder card to order samples.

#### Guilford Of Maine®/Intek®

Interface Fabrics Group www.guilfordofmaine.com/samplecenter 1-800-544-0200

#### Momentum® Textiles

www.memosamples.com 1-800-366-6839

#### CF Stinson®

www.cfstinson.com 1-800-841-6279

Please note: Colors on printed sample cards are as accurate as offset printing allows, please refer to the actual sample before ordering.

# **Surface Materials**

Arcade		Grade 2	Belgrade		Grade 3	Raku	
B10	Warm Sepia	Graue 2	025	Liberty	Grade 5	N94	Agate
B45	Smoke		025	Rockwood		NA8	Chambray
B53	Sea Palm		050	Dover Grey		NB6	Opaline
B61	Alpine		052	Deer Isle		NC4	Cinder
B88	Flagstone		053	Blue Hill		ND2	Dusk
B96	Zinc		054	Cranberry Isles		NF9	Prism
BA0	Blue Ridge		055	Steel Harbor		NG7	Flint
BC6	Amaryllis		057	Auburn		NH5	Tawny
BD4	Gemstone		059	Greenville			
BT0	Peat		QG6	Dune		Coastlin	
292	Buttermere		QJO	Cement Mix			ord Of Maine
QA7	Raffia		QK4	Stream		W42	Bluegrass
						WA7	Bluff
talia		Grade 2	Galleria		Grade 3	W34	Gull
MY9	Ravioli		AP1	Mortar		W77	Lilac
V19	Risotto		AQ0	Mineral		W26	Sand
V43	Penne		AR8	Gobi		W85	Vapor
178	Fettuccine		AW4	Cerulean		AR4	Sunset
SZ5	Orzo		S96	Lacquer		AR5	Seal
525 [17	Radiatori		SA0	Tulipwood		AR6	Beachgla
17	Stellette		SB8	Shiitake		Anu	Deachyla
			SD0 SD4			Groove	
F33	Lasagne			Laurel		Groove	
41	Gemelli		SE2	Blueberry			ord Of Maine
			SF0	Desert Sand		VS3	Froth
Metallatio		Grade 2	SG9	Wrought Iron		VY8	Graphite
SL5	18 Karat					VX0	Marigold
SR4	Polished Pewter		Bailey		Grade 3	VT1	Mist
SQ6	Welded Steel		QW8	Belmont Silver		VW1	Mocha
SJ3	Etched Bronze		QX6	Baxter Beige		VR5	Rum
SP8	Chrome		QY4	Paris Frost		VV3	Spring
SM3	Dark Annealed		RA3	Aroostook		VZ6	Starlight
SS2	Wrought Iron		R14	Sherman Pewter		VU5	Winter
SN1	Fired Titanium		R22	Vernon Green			
STO	Stove Pipe		R30	Colby Blue		Snapsho	ot <
			R49	Rumford Rose			ord Of Maine
Meander		Grade 2	R57	Allagash Mist		VA0	Chestnut
Mome	ntum		R65	Kennebec Blue		TY3	Froth
348	Agate Taupe		R73	Lincoln		TX5	Ginger
340 349	Nightshadow					VE3	Grape
			R81	Acadia			
34A	Overcast					TU0	Graphite
34B	Sandshell		Table			TR0	Lemongra
			Tabby Wea		Grade 3	TW7	Marigold
Tracery		Grade 2	150	Wedgewood		TS9	Mist
Mome			175	Crystal Blue		TT7	Pistachio
34C	Brindle		380	Quartz		TZ1	Rum
34D	Egret		390	Rose Quartz		TV9	Spring
34E	Sea Spray		400	Cherry Neutral		VC7	Starlight
34F	Straw		401	Blue Neutral		VB9	Steel
			404	Apricot Neutral			
Jniverse		Grade 2	QL2	Blue Spruce			
Mome	ntum		QM0	Sienna			
34G	Cosmic		QN9	Blue Plum			
34H	Creme Brulee		QP5	Bone			
34J	Depth		QQ3	Cement Mix			
54J 34K			QQ3 QR1				
	Mica			Light Moss			
B4M	Milkyway		QS0	Lake			
34N	Seneca		QT8	Stream			
34P	Wheat		QV0	Desert Sand			
4P 4R	Whitecan		QVU	Desen Sanu			

B4R

Whitecap

Grade 3

Grade 3

Grade 3

Grade 3

# **Surface Materials**

#### Panel Fabrics

Muse		Grade 4
NJ1	Blake	
NK5	Keats	
NL3	Auden	
NP6	Shelley	
NQ4	Millay	
NR2	Tennyson	
NS0	Hayden	
SU4	Dylan	
SV2	Eliot	
SX9	Smith	
SY7	Frost	

Province		Grade 4
BF0	Horizon	
BG9	Vicuna	
BH7	Sterling	
BJ3	Streamline	
BL5	Canyon	
BM3	Ice	
BN1	Field	
BP8	Verbena	
BQ6	Napoleon	
BR4	Nocturne	
BS2	Redwood	
BE2	Cleo	

Auster Guilfor	rd Of Maine	Grade 4
B6J	Buttercup	
B6K	Dusty Miller	
B6M	Lichen	
B6N	Pebble	
B6P	Platinum	
B6R	Silverdust	
B6T	Sprout	
B6U	Storm	
B6V	Tiger Lily	

Block Pa	rty 🔊	Grade 4
🇰 Guilfo	ord Of Maine	
B70	Alabaster	
B71	Canyon	
B72	Isle	
B73	Oasis	
B74	Pebble	
B75	Slate	
B76	Sprout	
B77	Storm	

Drift		Grade 4
🗰 Guil	ford Of Maine	
B89	Alabaster	
B8A	Chamois	
B8B	Dusty Miller	
B8C	Graphite	
B8D	Mocha	
B8E	Pebble	
B8F	Slate	
B8G	Sprout	
B8H	Storm	

New Yea	r entum	Grade 5
RE6	Toast	
RF4	Eve	
RG2	Streamer	
RH0	Kiss	
RK0	Midnight	
RL9	Celebration	
RJ7	Resolution	

Spiro		Grade 5
🗯 CF St	inson	
WB5	Dijon	
WC3	Milkshake	
WD1	Fawn	
WF8	Spearmint	
WG6	Lemongrass	
WJO	Sky	
WK4	Cornflower	
WL2	Cashmere	
WM0	Mist	

Spiro Reverse		Grade 5
I CF Stine	son	
WP5	Dijon R	
WQ3	Milkshake R	
WR1	Fawn R	
WT8	Spearmint R	
WU1	Lemongrass R	
WV0	Sky R	
WW8	Cornflower R	
WX6	Cashmere R	
WY4	Mist R	

= 100% Recycled Content

Terratex brand is a registered trademark of Interface Fabric Group. Refer to your binder card to identify Terratex 100% recycled fabrics, or for a complete list www.trendealer.com.

 Surface Trends Program (Samples available through supplier, refer to page 6 for a list of supplier contacts)

#### Graded-In Vinyl Wallcovering

For our customer's added convenience, Trendway has graded in a selection of Omnova®\* GENON®\* vinyl wallcoverings. Lead times are based on availability and may be extended. Suppliers occasionally change their offerings with little notice to Trendway, so this offering is subject to change without notice.

PATTERN	GRADE
CATHAY	2
GALLERIE	2
LOST LINK	2

\*Omnova and GENON are registered trademarks of Omnova Solutions, Inc.

To view colors and order samples, visit the Omnova Design Center website at www.omnova.com/designcenter, select Commercial Wallcoverings then the Genon brand. Use Pattern Search to locate a specific pattern.

#### Standard Systems Finishes

Trendway standard paints include smooth and textured styles in our five trim colors. If textured or premium finishes are specified, non-painted components will default to the coordinating standard smooth trim color. Non-painted components included, but are not limited to, base trim, window moldings, special angle conditions, etc.

Systems Paints and Trim			
D	Dawn Gray		
G	Gray		
TG	Textured Gray		
J	Stucco		
TJ	Textured Stucco		
K	Charcoal		
TK	Textured Charcoal		
Р	Pebble		
TP	Textured Pebble		
Y	Sand		
ΤY	Textured Sand		

#### Premium Systems Finishes

Premium finishes are offered at a modest upcharge. Please refer to a specific item in your price book to determine the amount of upcharge. Textured metallic colors display a matte texture with metallic highlights. They coordinate with standard Trendway trim colors (indicated by the second letter in the code).

#### **Textured Metallic Paint**

FG	Gray Frost
FJ	Stucco Frost
FK	Charcoal Frost
FP	Pebble Frost
FY	Sand Frost

#### Panel Vinyls

Smooth		Stardust V	/inyls	Note: See also Graded-In Vinyls, page 9.
AS2 AS3 AS4 AS5 V50	American Natural Russian Maple Sorrel Pear Santa Rosa Oak Dawn Gray	PF1 PK8 PL6 PM4 PQ7 PB5	Pure White Cream Wax Bisque Natural London White	
<b>Textured</b> V38 V39 V41 V43 V48 V49	Textured Gray Textured Charcoal Textured Pebble Textured Pewter Textured Sand Textured Stucco		Chalk Oyster Pearl Cool White Champagne II dust not available on doors ms. TrendWall Panels only.	

#### Door Vinyls

Door edge color will be as indicated unless otherwise specified.

5		•
Smooth		Door Edge Color
AS2	American Natural	Match panel trim color
AS3	Russian Maple	Match panel trim color
AS4	Sorrel Pear	Match panel trim color
AS5	Santa Rosa Oak	Match panel trim color
V50	Dawn Gray	Dawn Gray
	-	-
Textured		Door Edge Color
V38	Textured Gray	Gray
V39	Textured Charcoal	Charcoal
V41	Textured Pebble	Pebble
V43	Textured Pewter	Gray
V48	Textured Sand	Sand
V49	Textured Stucco	Stucco
Noto: Light fro	ma and lauvara match han	al trim color

Note: Light frame and louvers match panel trim color.

#### TRENDWALL PANELS

TrendWall panels have a welded steel frame with a therma-fiber core and gypsum surface. Finishes are available in vinyl, fabric, or a combination of vinyl and fabric laminated to the gypsum surface.

Panel prices include the panel, connectors, pilaster covers, crown, floor plate and vinyl base.

Glazed Panels consist of the "frame" for the glass, however, the 1/4"(6) glass must be purchased locally.

Glass is not included in the product price.

Panels

Note: Please review pricing details on page IX before ordering.

#### **Vinyl Panels**

Vinyl Panels are surfaced with a durable, abrasion-resistant vinyl.

Vinyl Panels provide an attractive, easily maintained panel to meet any layout requirement.

#### Vinyl/Fabric Panels

Vinyl/Fabric Panels offer the advantages of the durability of vinyl on one side of the panel and aesthetics of fabric on the other. A typical application would be a shared wall between a storage room and an executive office, with the fabric side facing the office. These panels are available in the full range of vinyls and fabrics.

H	

Vinyl Panels		SIN 711-1
Panel		Price
Height	Solid	Glazed
8' (2438) or less	\$175	\$213
9' (2743) to 8' (2438)	196	222
10' (3048) to 9' (2743)	213	234

4j	

Vinyl/Fabric Panels	— Solid					SIN 711-1
			Fabric Grac	le		
Panel	Solid	Solid	Solid	Solid	Solid	
Height	2	3	4	5	6	
8' (2438) or less	\$227	\$231	\$238	\$244	\$248	
9' (2743) to 8' (2438)	252	258	264	268	274	
10' (3048) to 9' (2743)	276	283	287	292	296	

#### Vinvl/Fabric Panels — Glazed

SIN 711-1

Panel Height	Glazed 2	Glazed 3	Glazed 4	Glazed 5	Glazed 6
8' (2438) or less	\$266	\$271	\$277	\$282	\$287
9' (2743) to 8' (2438)	279	285	291	295	300
10' (3048) to 9' (2743)	294	301	305	311	315

**Panels** 

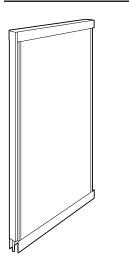
#### Fabric Panels

Fabric Panels are the same construction as the Vinyl Panels, except surface is laminated with fabric. They are available in a wide variety of fabrics.

#### Note: If fabric grades are mixed, always use the higher grade fabric price.

Note: 1/4"(6) Glass must be purchased locally for all product.

Note: Momentum not available on TrendWall.



#### Fabric Panels — Solid

			Fabric Grac	le	
Panel	Solid	Solid	Solid	Solid	Solid
Height	2	3	4	5	6
8' (2438) or less	\$276	\$283	\$297	\$303	\$313
9' (2743) to 8' (2438)	303	311	326	332	341
10' (3048) to 9' (2743)	332	338	352	359	369

#### Fabric Panels — Glazed

Panel Height	Glazed 2	Glazed 3	Glazed 4	Glazed 5	Glazed 6
8' (2438) or less	\$315	\$322	\$336	\$342	\$352
9' (2743) to 8' (2438)	331	338	352	358	369
10' (3048) to 9' (2743)	353	359	374	381	390

COM Pricing (Vinyl or Fabric)		SIN 711-1
Panel	Pri	ce
Height	Solid	Glazed
8' (2438) or less	\$223	\$263
9' (2743) to 8' (2438)	249	276
10' (3048) to 9' (2743)	273	291

# Ordering Options — Specify 1. Vinyl or Fabric Color Side 1 2. Vinyl or Fabric Color Side 2

- (Specify only if different than Side 1)
- 3. Solid or Glazed
- 4. Trim Color
- 5. Pilaster Style (Standard or Enhanced)

SIN 711-1

SIN 711-1

## Panels

#### **Glazed Panels**

Glazed Panels consist of the "frame" for the glass. However, the 1/4"(6) glass must be purchased locally.

#### Glass is not included in the product price.

For Glazed Panel pricing, see straight panel prices. Trendway recommends the purchase of safety glass.

#### Note: Add 1/2" (13) to glass size for mini blind opening size.

#### **Multiple Glazed Panels**

Glazed Panels with multiple glazed sections are available at the listed upcharge per foot for each additional glazed section. Maximum of five sections.

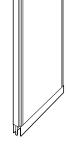
#### **Ordering Options — Specify**

- 1. Vinyl or Fabric Color Side 1
- 2. Vinyl or Fabric Color Side 2
- (Specify only if different than Side 1) 3. Glass Style and Size (Full Light, Full Light to Door Height, Window Light, or Hi Light)
- 4. Trim Color
- 5. Pilaster Style (Standard or Enhanced)



Glazed Full Light





Glazed Full Light to

Door Height

Glazed Window Light

Glazed Hi Light


<b>Glass Sizes for Glazed</b>	Panels			:	SIN 711-1
Full Light					
Panel	Glass		Wid	ths	
Heights	Heights	1' (305)	2' (610)	3' (914)	4' (1219)
8' (2438)	82¾" (2102)	7%" (194)	19%" (499)	31%" (803)	435/8" (1108)
9' (2743)	94¾" (2407)	75⁄8" (194)	195⁄8" (499)	315/8" (803)	435/8" (1108)
10' (3048)	106¾" (2711)	7%" (194)	195⁄8" (499)	31%" (803)	435/8" (1108)
Full Light To Door Height —	6'8" (2032) Door			/	
Panel	Glass		Wid	ths	
Heights	Heights	1' (305)	2' (610)	3' (914)	4' (1219)
8' (2438), 9' (2743), 10' (3048)	70¼" (1784)	7%" (194)	19%" (499)	31%" (803)	43%" (1108)
Full Light To Door Height —	7' (2134) Door				
Panel	Glass		Wid	ths	
Heights	Heights	1' (305)	2' (610)	3' (914)	4' (1219)
8' (2438), 9' (2743), 10' (3048)				315⁄8" (803)	43%" (1108)
Window Light — 42" (1067) 0	Blass Line To 6'8	3" (2032) D			
Panel	Glass		Wid		
Heights	Heights	1' (305)	2' (610)	3' (914)	4' (1219)
8' (2438), 9' (2743), 10' (3048)	/			31%" (803)	43%" (1108)
Window Light — 42" (1067) 0		(2134) Doo			
Panel	Glass		Wid		
Heights	Heights	1' (305)	2' (610)	3' (914)	4' (1219)
8' (2438), 9' (2743), 10' (3048)	. ,	( )	19%" (499)	315⁄8" (803)	435/8" (1108)
Hi Light — 6'8" (2032) Door H		eight			
Panel	Glass		Wid		
Heights	Heights	1' (305)	2' (610)	3' (914)	4' (1219)
8' (2438)	10¾" (273)	75⁄8" (194)	19%" (499)	315⁄8" (803)	43%" (1108)
9' (2743)	22¾" (578)	75⁄8" (194)	19%" (499)	315⁄8" (803)	43%" (1108)
10' (3048)	34¾" (883)	75⁄8" (194)	195⁄8" (499)	315/8" (803)	435/8" (1108)
Hi Light — 7' (2134) Door Hei	ight To Full Heig	ht			
Panel	Glass		Wid	ths	
Heights	Heights	1' (305)	2' (610)	3' (914)	4' (1219)
8' (2438)	6¾" (171)	75⁄8" (194)	19%" (499)	315/8" (803)	43%" (1108)
9' (2743)	18¾" (476)	. ,	. ,	. ,	435/8" (1108)
- ( -/					

#### **Multiple Glazed Panels**

10' (3048)

#### SIN 711-1

75/8" (194) 195/8" (499) 315/8" (803) 435/8" (1108)



303/4" (781)



#### Panels

#### **Filler Panels**


Filler Panels are automatically figured into your job where required. Filler Panels are the same cost as solid panels. To order a filler panel individually, refer to the corresponding solid panel price.

Filler Panels have a vinyl or fabric surface laminated to a core of foam and gypsum. The Filler Panel is placed at the end of a run of panels that abuts a fixed wall. Because one end of the panel can be easily field trimmed, it can compensate for inexact measurements

or uneven wall conditions. If the panel is to be surfaced with two different materials, it must be specified because the panel cannot be reversed without changing the side rail.

# Ordering Options — Specify 1. Vinyl or Fabric Color Side 1

- 2. Vinyl or Fabric Color Side 2
- (Specify only if different than Side 1) 3. Trim Color
- 4. Pilaster Style (Standard or Enhanced)

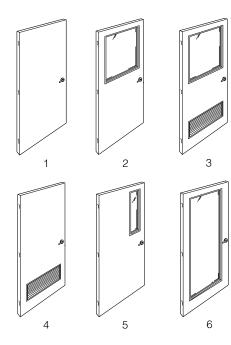


#### TRENDWALL DOORS

#### Standard Single Pre-Hung Doors

Standard Doors will measure 3' (914) wide by 6'8" (2032) and 7' (2134) high by 134" (44) thick with a hollow core. Full Light Door is solid core. Surface will be any standard vinyl; edges will be painted. Single Doors are pre-hung and include Transom, Steel Jambs, and Door Jamb Anchor Kit. Also included in standard price: 1½ pair butts, Floor Mounted Dome Bumper and S10D Brushed Chrome Passage Lever Set (non-locking).

Optional standard louver size is  $27"(686) \text{ w} \times 11"(279) \text{ h}.$ 



#### Doors

The standard sizes of Door Lights are:

DOOR SIZE	LIGHT SIZE	1⁄4" (6)
3' x 6'8" x 1¾"	- 24" x 66" - 26" x 34" - 4" x 34"	Full Light Half Light Vision Light
3' x 7' x 1¾"	- 24" x 70" - 26" x 38" - 4" x 38"	Full Light Half Light Vision Light

#### **Double Doors**

With Double Doors, one door is active the other is inactive. Add price of two doors (of the desired type) to the Double Door upcharge.

#### **Bi-Fold Doors**

Multiply upcharge amount by lineal footage of Bi-Fold Door desired. Add this amount to panel footage price through door. Price includes custom door sizing, transom and all mounting hardware.

# Note: Please review pricing details on page IX before ordering.

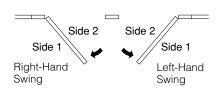
#### **Ordering Options — Specify**

- 1. Vinyl Color Side 1
- 2. Vinyl Color Side 2
- (Specify only if different than Side 1) 3. Trim Color
- 4. Door Edge Color Refer to Color Legend

# Standard Single Pre-Hung Doors (6'8" or 7') (Glass is not included in any door)

SIN 711-1

Item	Upcharge
No. 1 Standard Flush Door	\$ 746
No. 2 Standard Door With Half Light	883
(Glass not included)	
No. 3 Standard Door With Half Light/Vision Light	1242
and Louver (Glass not included)	
No. 4 Standard Door With Standard Louver	1105
No. 5 Standard Door With Vision Light (Glass not included)	883
No. 6 Solid Core Door With Full Light (Glass not included)	1128



Contact Customer Care at 1-800-893-8115 for price and availability of veneer doors.

	SIN 711-1
Item	Upcharge
Double Door	\$250

Bi-Fold Doors	SIN 711-1
Item	Upcharge Per Lineal Foot
Bi-Fold Doors	\$250



# Doors

#### Non-Standard Door Lights and Louvers

For Light sizes other than standard, specify size and add upcharge.

For louver sizes other than standard, contact Trendway Customer Care at 1-800-893-8115 for price and availability.

#### **Door Light Frames**

Door Light Frames for standard door size 3' (914) x 6'8" (2032) or 7' (2134) x 1¾" (44). Half Light, Vision Light and Full Light available as standard, for other sizes contact Trendway Customer Care.

#### Glazed and Louvered Transom

Glazed and Louvered Transoms are available as an upcharge to the Standard Single Door Panel price. Glazed Transom consist of the "frame" for the glass. Aluminum Louver supplied in Transom. **However, the glass must be purchased locally.** 

#### **Ordering Options — Specify**

SIN 711-1

SIN 711-1

- 1. Door Swing
- 2. Door Size
- 3. Side Panel Color
- 4. Trim Color

Non-Standard	Door	Lights	
--------------	------	--------	--


Item	Upcharge
For Light size other than standard,	\$87
specify size	

#### **Door Light Frames**

Item	Catalog Number	Upcharge
Half Lights 26" (660) x 34" (864) for 6'8" (2032) Door	TDLITE2634	\$100
Vision Lights 4" (102) x 34" (864) for 6'8" (2032) Door	TDLITE434	100
Full Light 24" (610) x 66" (1676) for 6'8" (2032) Door	TDLITE2466	186
Half Lights 26" (660) x 38" (965) for 7' (2134) Door	TDLITE2638	\$100
Vision Lights 4" (102) x 38" (965) for 7' (2134) Door	TDLITE438	100
Full Light 24" (610) x 70" (1778) for 7' (2134) Door	TDLITE2470	186

Glazed and Louvered Transoms	SIN 711-1
Item	Upcharge
Glazed Transom (Glass not included)	\$274
Louvered Transom 27" (686) x 11" (279)	363

Note: Minimum ceiling height for Louver or Glazed Transom is 8'3" (2515).



Trendway Customer Care Phone 1-800-893-8115 Fax 1-800-893-8121
--

Doors

#### **Doors Only**

For Doors ordered separately.

#### **Non-Standard Doors**

For Non-Standard Doors, add upcharge amount to standard base-price door. Also include price of footage through door.

#### Veneer Doors

Contact Customer Care at 1-800-893-8115 for price and availability.

- Ordering Options Specify 1. Vinyl or High-Pressure Laminate Color Side 1
- 2. Vinyl or High-Pressure Laminate Color Side 2
- (Specify only if different than Side 1) 3. Trim Color
- 4. High-Pressure Laminate Color (Door only)

Door Only	SIN 711-1	
Item	Price	
Hollow Core Door, Vinyl Surfaced		
3' (914) x 6'8" (2032) x 1¾" (44)	\$382	
3' (914) x 7' (2134) x 1¾" (44)	382	
Hollow Core Door 6'8" (2032) With #2 or #5 Light	\$519	
Hollow Core Door 7' (2134) With #2 or #5 Light	519	
Solid Core Door 6'8" (2032) With #6 Full Light	787	
Solid Core Door 7' (2134) With #6 Full Light	787	
For Solid Core, Add	\$181	
Based on Trendway Standard Dimensions		
Routing for Cylinder Passage or Locket	\$43	
Routing for 1½ Pair Hinges Per Door	28	

Non-Standard Doors	SIN 711-1
ltem	Upcharge Each
Door Less Than Standard Width or Height	\$ 43
Door More Than Standard Width or Height	194
Solid Core Door	181
Door Section Without Door	275
Double Door Section Without Doors	534
Hollow Core Door, HPL Surfaced	
3' (914) × 6'8" (2032) × 1¾" (44)	\$292
3' (914) x 7' (2134) x 1¾" (44)	292

#### Optional Door Hardware

Add these upcharges for hardware to the final price of the door.

#### Hardware — When Ordered Separately

Optional Door Hardware

Prices for standard hardware when ordered separately. Lever handle passage and locksets by Schlage.

#### Allowances

Deduct these amounts from the door price when items are not required.

# Optional Door Hardware SIN 711-1

	Catalog	
Item	Number	Upcharge
S51D Brushed Chrome Lever Lockset	—	\$113
Meets Handicapped ADA Requirements		
Keyed-Alike Locksets	—	\$29
Master Keyed Locksets	—	29
Door Closer	TDCLOSES	\$263
Door Closer With Hold-Open Feature	TDCLOSEH	303
Routing for Mortise Hardware	_	\$112

#### Hardware — When Ordered Separately

SIN 711-1

SIN 711-1

ltem	Catalog Number	Price
S10D Brushed Chrome Lever Passage Set	TLEVER	\$204
Meets Handicapped ADA Requirements		
S51D Brushed Chrome Lever Lockset	TLEVERL	317
Meets Handicapped ADA Requirements		
Standard Hinges, US26D	THINGEC	\$ 48
Satin Chrome (11/2 Pair Per Door)		
Door Jamb Anchor Kit, Price Per Pair	DJAKIT	26
1 Pair Needed Per Door		
Dome Door Stop	SITSTOP	13
Door Closer	TDCLOSES	263
Door Closer With Hold-Open Feature	TDCLOSEH	303
Door Jambs — Hinge Side	—	114
Door Jambs — Strike Side	—	114
Strike Plate	SITSPLATE	\$17
Blank Plate	SITBP	11
Split Hinge	SITSH	19
Vinyl Light Block (Price Per Lineal Foot)	—	\$ 2
Aluminum Louver Only 27" (686) x 11" (279)	—	324
Transom Block	—	28

#### Allowances

Item	DEDUCT
No Passage Set, Door Routed	\$136
No Passage Set, No Routing	142
No Butts, Door Routed	6
No Butts, No Routing	8

#### **Choices Component Mounting Kit**

This special conversion assembly allows standard TrendWall panels to accept Trendway's Choices open plan components. The Component Mounting Kit fits in any straight line panel intersection with slotting to 84" (2134) high. **Not for use with Cornice High Panels or Ceiling Filler Panels.** 

Each slotted bracket contains two vertical rows of slots that are spaced every 1" (25) (on center). Two kits are required to hang one component. Two components can be hung side-by-side on three mounting kits. Mounting Kit price includes slotted bracket, screws, support plate and pre-slotted component mounting pilaster (see illustration pages 20 and 21).

Straight Enhanced Pilasters are not recommended for use with Component Mounting Kit.

#### Corner Component Mounting Kit

The Corner Component Mounting Kit attaches to the end of a panel in a 90° two- or three-way condition to allow the hanging of components into the corner.

Price per Mounting Kit includes slotted end bracket and screws.

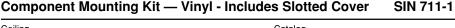
#### Other Manufacturers Systems Components

Trendway may be able to provide mounting kits for system components manufactured by others.

Check with Trendway Customer Care at 1-800-893-8115 for component pricing and availability.

# Note: Product layout and project quotation must be provided by

Choices



Height	Catalog Number	Price
8' (2438)	CMKV96	\$177
9' (2743)	CMKV108	177
10' (3048)	CMKV120	177

#### Component Mounting Kit — Fabric - Includes Slotted Cover SIN 711-1

Ceiling	Catalog	
Height	Number	Price
8' (2438)	CMKF96	\$199
9' (2743)	CMKF108	199
10' (3048)	CMKF120	199

Corner Component Mounting Kit - Vinyl - In	ncludes Slotted Cover
	SIN 711-1

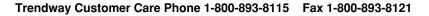
Ceiling	Catalog	
Height	Number	Price
8' (2438)	CCMKV96	\$177
9' (2743)	CCMKV108	177
10' (3048)	CCMKV120	177

#### Corner Component Mounting Kit — Fabric - Includes Slotted Cover SIN 711-1

Ceiling Height	Catalog Number	Price
8' (2438)	CCMKF96	\$199
9' (2743)	CCMKF108	199
10' (3048)	CCMKF120	199



Choices



#### Contrada Component Mounting Kit

This special conversion assembly allows standard TrendWall panels to accept Trendway's Contrada components. The Component Mounting Kit fits in any straight line panel intersection with slotting to 84" (2134) high. **Not for use with Cornice High Panels or Ceiling Filler Panels.** 

Each slotted bracket contains two vertical rows of slots that are spaced every 1" (25) (on center). Two kits are required to hang one component. Two components can be hung side-by-side on three mounting kits. Mounting Kit price includes slotted bracket, screws, support plate and pre-slotted component mounting pilaster (see illustration pages 20 and 21).

Straight Enhanced Pilasters are not recommended for use with Component Mounting Kit.

#### **Corner Component Mounting Kit**

The Corner Component Mounting Kit attaches to the end of a panel in a 90° two- or three-way condition to allow the hanging of components into the corner. Allow 1⁄4" (6) additional width for corner panel when hanging Contrada into a corner.

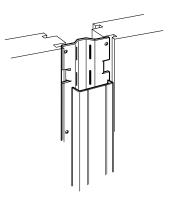
Price per Mounting Kit includes slotted end bracket and screws.

#### Other Manufacturers Systems Components

Trendway may be able to provide mounting kits for system components manufactured by others.

Check with Trendway Customer Care at 1-800-893-8115 for component pricing and availability.

# Note: Product layout and project quotation must be provided by Trendway.



Contrada

#### Component Mounting Kit — Vinyl — Includes Slotted Cover SIN 711-1

Ceiling	Catalog Number	Price
Height	Number	Price
8' (2438)	CMKVC96	\$177
9' (2743)	CMKVC108	177
10' (3048)	CMKVC120	177

#### Component Mounting Kit — Fabric — Includes Slotted Cover SIN 711-1

Ceiling Height	Catalog Number	Price
8' (2438)	CMKFC96	\$199
9' (2743)	CMKFC108	199
10' (3048)	CMKFC120	199

#### Corner Component Mounting Kit — Vinyl — Includes Slotted Cover

		SIN / 11-1
Ceiling Height	Catalog Number	Price
8' (2438)	CCMKVC96	\$177
9' (2743)	CCMKVC108	177
10' (3048)	CCMKVC120	177

#### Corner Component Mounting Kit — Fabric — Includes Slotted Cover SIN 711-1

Ceiling Height	Catalog Number	Price
8' (2438)	CCMKFC96	\$199
9' (2743)	CCMKFC108	199
10' (3048)	CCMKFC120	199



Contrada

# PILASTERS — WHEN ORDERED SEPARATELY

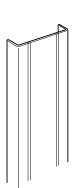
Price for Pilasters when ordered separately. Pilasters are included with panel orders. Pilasters are designed to snap into place between panels to conceal the panel connectors and wiring. Pilasters can be surfaced in either vinyl or fabric.

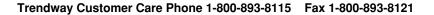
#### **Standard Pilasters**

Standard Pilasters leave the vertical painted frames of the panels showing on each side of the Pilaster. Standard Pilasters are available for Straight or Outside Corner Conditions.

Standard Pilaster — Vinyl — When Ordered Separately		SIN 711-1	
Item	Ceiling Height	Catalog Number	Price
Straight Pilasters	8' (2438)	SITPV96	\$39
•	9' (2743)	SITPV108	43
	10' (3048)	SITPV120	48
Pre-slotted	8' (2438)	PCMV96	\$126
Component Mounting	9' (2743)	PCMV108	130
Pilasters	10' (3048)	PCMV120	135
Corner Pilasters	8' (2438)	PCV96	\$72
	9' (2743)	PCV108	76
	10' (3048)	PCV120	83

Standard Pilaster — Fabric — When Ordered Separately		SIN 711-1	
Ceiling Catalog Item Height Number		Price	
Straight Pilasters	8' (2438)	SITPF96	\$77
-	9' (2743)	SITPF108	83
	10' (3048)	SITPF120	86
Pre-slotted	8' (2438)	PCMF96	\$153
Component Mounting	9' (2743)	PCMF108	157
Pilasters	10' (3048)	PCMF120	171
Corner Pilasters	8' (2438)	PCF96	\$111
	9' (2743)	PCF108	116
	10' (3048)	PCF120	121





#### **Enhanced Pilasters**

Enhanced Pilasters are designed to cover the panel's metal frame to give a continuous look to the panel run. Enhanced Pilasters are available as Straight, Outside Corner, and Inside Corner configurations. Extended Straight Pilasters are available for use with the Extended Corner Connectors, used with Corner Component Mounting Rails.

#### **Straight Enhanced Pilasters**

Straight Enhanced Pilasters are not recommended for use with component mounting rails.

#### **Ordering Options — Specify**

- 1. Vinyl of Fabric Color
- 2. Pilaster Style (Standard or Enhanced)

Enhanced Pilaster — Vinyl — When Ordered Separately		SIN 711-1
Item	Catalog Number	Price
Straight	ESPV	\$ 99
Straight Extended	3WAYEPV	127
Inside Corner	INCORNEPV	113
Outside Corner	EPCV	166
Outside Extended Corner	OUTCORNEPV	168

#### Enhanced Pilaster — Fabric — When Ordered Separately SIN 711-1

Item	Catalog Number	Price
Straight	ESPF	\$133
Straight Extended	3WAYEPF	151
Inside Corner	INCORNEPF	147
Outside Corner	EPCF	181
Outside Extended Corner	OUTCORNEPF	186

#### **Corner Condition**

Includes Crown Corner, Corner Pilaster, Base Corner and Corner Connectors.

#### Factory Production Options —

**Standard Pilasters (Steel) — Hardwire** Electrical punchouts in Standard Straight Pilasters for duplex receptacle or single switch. Specify punchout for receptacle or switch.

#### Note:

- 1. Switch punchout is 45" (1143) floor to center.
- 2. Hardwire Outlet punchout is 12" (305) floor to center.

 Back-To-Back outlet is 17%" (441) floor to center on one side, 12" (305) floor to center on other side.

Accessories

#### Factory Production Options — Modular Electric

Factory punchouts in straight enhanced pilasters are available for Decora® style switches and POWERPAC Electrical System receptacles.

#### Note:

- 1. Switch punchout is 45" (1143) floor to center.
- Standard module punchout is 14" (356) floor to center.

3. Work Height module punchout is 32" (813) floor to center.

Optional height punchouts are available on request for standard punchout only.

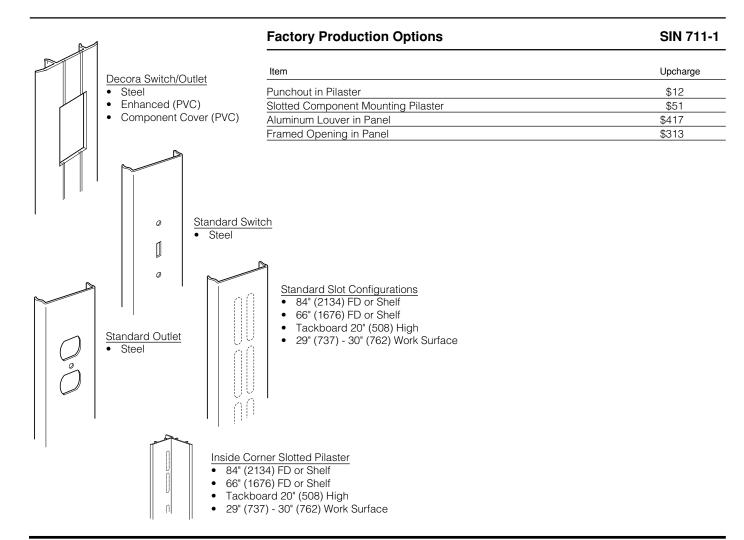
#### Factory Production Options — Pre-Slotted Component Mounting Pilasters (PVC)

Pre-slotted Component Mounting Pilasters (PVC) are available for standard mounting elevations. Slots are concealed by fabric or vinyl surface material and require only a knife cut to access slots as required.

#### **Ordering Options — Specify**

1. Punchout style

Corner Condition — When Ordered Separately		SIN 711-1 Price
Ceiling Catalog Height Number		
Vinyl		
8' (2438) or less	CCV96	\$275
9' (2743)	CCV108	279
10' (3048)	CCV120	284
Fabric		
8' (2438) or less	CCF96	\$312
9' (2743)	CCF108	317
10' (3048)	CCF120	323



#### Trendway Customer Care Phone 1-800-893-8115 Fax 1-800-893-8121

#### **Angled Conditions**

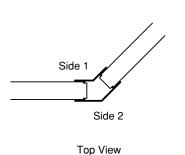
When corner is other than 90°, detailed scale drawings must be submitted when ordering. Charge is per each condition.

# Ordering Options — Specify 1. Vinyl or Fabric Color 2. Trim Color

Angle Wood Blocks Angle Wood Blocks are available for attaching panels to a fixed wall at an angle other than a 90°. Detailed scaled drawings must be submitted when ordering.

#### **Ordering Options — Specify**

1. Trim Color



Angled Conditions		SIN 711-1
Ceiling Height	Catalog Number	Price
Vinyl		
8' (2438) or less	ACV96	\$285
9' (2743)	ACV108	301
10' (3048)	ACV120	325
Vinyl/Fabric		
8' (2438) or less	ACVF96	\$349
9' (2743)	ACVF108	364
10' (3048)	ACVF120	378
Fabric		
8' (2438) or less	ACF96	\$349
9' (2743)	ACF108	364
10' (3048)	ACF120	378

#### **Angle Wood Blocks**

ltem	Catalog Number	Price
8' (2438) or less	WWB96	\$240
9' (2743)	WWB108	247
10' (3048)	WWB120	253

SIN 711-1

# Wall Channel — When Ordered Separately Wall Channel comes painted and includes factory applied foam tape.

Ordering Options — Specify 1. Trim Color

Wall Channels — When Or	/all Channels — When Ordered Separately		
Ceiling Height	Catalog Number	Price	
Painted			
8' (2438)	WCM96	\$67	
10' (3048)	WCM120	79	

#### Sound Packing

Sound packing may be added to panel runs to enhance the overall STC performance of the wall. Sound Packing includes gasketing for between crown and ceiling, and wall channels and walls. It also includes loose mineral fiber pieces to pack inside of base, crown, wall channels and pilaster cavities (price does not include field labor required to install). Sound packing for ceiling fillers requires 50% (1/2) of the lineal footage of ceiling fillers.

#### Note: Sound control results will vary based on grade of ceiling, floor coverings, draperies, duct work, etc.

#### Laminated Gypsum

Individual sheets of vinyl laminated or fabric covered gypsum. Will be shipped on pallets only.

MATERIAL PIECES PER PALLET

3/8" (10) Gypsum 25

#### **Cut Fabric or Vinyl**

Fabric and Vinyl are available by the yard. Fabric width is 66" (1676); Vinyl width is 62" (1575).

**Ordering Options — Specify** 

1. Vinyl or Fabric Color

Sound Packing		SIN 711-1
ltem	Catalog Number	Per Lineal Foot Price
Sound Packing	SP	\$17
Sound Packing Ceiling Filler	SPCF	9

Vinyl Laminated Square-Edged Gypsum	SIN 711-1

Item	Catalog Number	Per Sheet Price	
4' (1219) x 10' (3048), ¾" (10) Thick	TVIDGYP38	\$155	

#### Fabric Covered Square-Edged Gypsum

	Catalog		Fabric ( Pric		
Item	Number	2	3	4	5
4' (1219) x 10' (3048), ¾" (10) Thick	TFABGYP38	\$331	\$341	\$363	\$370

#### Fabric and Vinyl Material Only

SIN 711-1 Catalog Item Number Price Grade 2 Fabric, by Yard SISFLYG2 \$56 Grade 3 Fabric, by Yard SISFLYG3 63 Grade 4 Fabric, by Yard 70 SISFLYG4 Grade 5 Fabric, by Yard 80 SISFLYG5 Grade 6 Fabric, by Yard SISFLYG6 90 Vinyl, Solid Colors, by Yard \$12 SISVIDYD Vinyl, Wood-Grained, by Yard SISVIDYD 21

#### Touch Up Paint / Vinyl Repair Kit

Item	Catalog Number	Price	
Touch Up Spray Can	STU	\$35	
Vinyl Repair Kit*	SITVRK	\$136	

\*Available in Dawn Gray, Stucco, Charcoal, Gray, Pebble and Sand.

SIN 711-1

SIN 711-1

#### SLIDING GLASS WINDOW HARDWARE

#### **High-Pressure Laminated Shelf**

12" (305)-deep high-pressure laminated shelf for use with sliding windows.

#### Sliding Glass Window Tracks

Sliding Glass Window Track for field assembly. Does not include glass.

Refer to Trendway Office Furniture Products price list for high-pressure laminate color selection.

#### **Glass Moldings** Glass Window Moldings for field replacement.

Accessories

Ordering Options — Specify 1. High-Pressure Laminate Color 2. Trim Color

Sliding Glass Window Shelf and Track	SIN 711-1
Item	Price
High-Pressure Laminated Shelf, 12" (305)-Deep	\$294
Sliding Glass Window Track	259

Glass Moldings		SIN 711-1		
ltem	Catalog Number	Price		
	TGMMOLD TGFMOLD	\$39 39		

icture Hanger		SIN 711-1
ltem	Catalog Number	Price
Picture Hanger	PH	\$22

Glass Window Shelf and Track
sure Laminated Shalf 12" (305)-Deen

#### 26

#### Ceiling Components — When Ordered Separately

Ceiling brace to be used with cornice height walls. Includes ceiling bezel.

Refer to Figure 1, page 1.

Caddy Clips may be used to attach the Crown to the ceiling grid. Use one every 2' (610) of Crown.

#### Caution: There will be a loss of $\frac{1}{2}$ " (13) to 5/8" (16) ceiling height adjustment when using Caddy Clips.

#### **Ordering Options — Specify**

1. Trim Color

#### **Ceiling Grid Blocks**

Ceiling Grid Blocks are finished stucco color. Specify either 3/4" (19) high x 7/8" (22) wide or 5/8" (16) high x 7/8" (22) wide. Special sizes available upon request.

#### **Connectors and Anchoring — When Ordered Separately**

Individual items that are included with the panel price are available when ordered separately.

Refer to Figure 1, page 1.

#### **Floor Plate**

Carpet Grippers are supplied as standard with Floor Plate. Positioning tape will be provided upon request.

**Ordering Options — Specify** 1. Trim Color

Ceiling Components — When Ordered Separately		SIN 711-1	
ltem	Catalog Number	Price	
Ceiling Brace — White Only			
Round — Used between panels	TCBRACERD	\$87	
Square — Used at the end of a panel run	TCBRACESQ	87	
Crown Corner, 2' (610) x 2' (610)	TCCRNR	\$171	
Crown Connector Plate	TCCPLATE	4	
Crown Alignment Plate, Pair	TCAPLATE	13	
Crown End Cap	TCE	26	
Crown, Includes 1 Crown Connector, 2 Alignment Plates and 2 Screws			
6' (1829) Length	TCROWN6	\$56	
12' (3658) Length	TCROWN12	91	
Crown Filler Block, Price per Lineal Foot	_	\$30	
Caddy Clips, Flush Grid ½" (13)	TCHOOK5	5	
Caddy Clips, Recessed Grid 11/2" (38)	TCHOOK15	5	
Crown Foam Tape 25' (8m) Roll	W215	29	

#### Connectors and Anchoring — When Ordered Separately SIN 711-1

	Catalog	
ltem	Number	Price
Panel Leveling Bolt	SITLB	\$ 4
Straight Panel Connector	TSCONNECTOR	4
Corner Panel Connector	TCCONNECTOR	4
Extended-Corner Connector	TWCC1	12
Half-Extended Corner Connector	TWCCH	12
Base Door End Cap	TBDECAP	3
Flush Vinyl Base — Enhanced		
6' (1829) Length	ETVBASE6	23
12' (3658) Length	ETVBASE12	39
Flush Base Corner — Enhanced	ETVCRNR	42
Flush Base Door End Cap — Enhanced	ETBASEND	4
Floor Plate, Includes Carpet Grippers		
6' (1829) Length	FC06	\$42
12' (3658) Length	FC12	61
Double Face Positioning Tape, 50' (15m) Roll	TDFTAPE	\$23
TrendWall Carpet Gripper Kit	TCGRIP	\$36
(Package of 12)		
Leveling Bolt Bracket	SITLBB	\$44
Stabilizing Bracket	SITSB	\$17

#### Wall Starter Reinforcement Bracket

The Wall Starter Reinforcement Bracket is used for attaching a Wall Starter for systems panel to an Outside Corner Condition of a TrendWall Outside Corner Pilaster. Brackets are used in pairs and mount to the vertical rails of TrendWall Panels in a Standard Corner Condition; or it mounts to the Corner Component Rail in an Extended Corner Condition. The quantity of WSRB pairs required for attaching a systems panel:

Systems Panel Height WSRB Pairs Required

42" (1067), 48" (1219),	
54" (1372)	2
62" (1575), 66" (1676)	3
84" (2134)	4

Always use Wall Starter Reinforcement Brackets for safe attachment of any systems panel run from a TrendWall Outside Corner Pilaster location.

#### **Ceiling Filler**

Includes Pilaster treatment and additional Crown. For adding above cornice height panels. Not available under 12" (305) height.

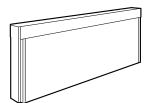
#### Note: Ceiling braces may be required for use with Ceiling Filler for additional stability.

#### **Ordering Options — Specify**

- 1. Vinyl or Fabric Color
- 2. Pilaster Style (Standard or Enhanced)
- 3. Trim Color

#### Connectors and Anchoring — When Ordered Separately (con't) SIN 711-1

	Catalog	
Item	Number	Price
Wall Starter Reinforcement Bracket	WSRB	\$28
(Price Per Pair)		



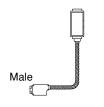
Ceiling Filler						SIN 711-1
Height		F	abric Grade	)	Price	
Vinyl						
1' (305) to 2' (610)					\$70	
2' (610) to 3' (914)					79	
<u>3' (914) to 4' (1219)</u>					90	
Vinyl/Fabric	2	3	4	5	6	
1' (305) to 2' (610)	\$106	\$109	\$116	\$118	\$120	
2' (610) to 3' (914)	120	122	130	132	134	
<u>3' (914) to 4' (1219)</u>	137	139	146	148	150	
Fabric						
1' (305) to 2' (610)	\$132	\$137	\$146	\$150	\$154	
2' (610) to 3' (914)	150	155	165	169	174	
<u>3' (914) to 4' (1219)</u>	171	177	185	189	194	
<b>Glazed Ceiling Filler Vin</b>	yl or Fabric				Price	
1' (305)					\$160	
2' (610)					179	
3' (914)					200	

#### **Power Modules**

Power Modules are available in three styles to bring power access to the area between the panels at varying heights. One end has a connector for attachment to Power Harnesses and the other end has a distribution block to accept a Power Duplex, both sides back to back.

#### **Power Duplexes**

The TrendWall Power Duplex plugs into the distribution block on the Power Module to access the power circuit. Each Power Duplex is clearly marked for Circuit I, II, III or IV $\Delta$  access. Circuit IV $\Delta$ 





Package Contains 6 Duplex Plugs

# **Electrical Components**

has an orange numeral and delta symbol( $\Delta$ ) to indicate it accesses the dedicated circuit. Packaged in boxes of six of the same duplex.

#### **Ordering Options — Specify**

1. Trim Color

#### **Base Feeds**

The Base Feed plugs into the distribution block on the Power Module to feed power from the building's electrical system. The BFH Base Feed (Hardwired) has 6' (1829) of flexible conduit for hardwiring the standard PowerPac four-circuit system. The BFP Base Feed (Plug) has a 2' (610) cord and 20-amp plug for powering Circuit I only. The EBFH Base Feed plugs into the end of a Pass-Through Harness within the panel's base raceway, while the rest of the base feed will be outside the panel.

Available in Black only.

#### **Ceiling Feed**

The Ceiling Feed supplies power from the ceiling to the distribution block on the Power Module. Length is 12' (3658) of conduit with 13' (3962) of wire.

SIN 711-1

SIN 711-1

#### **Power Modules**

Item	Catalog Number	Price
Standard Height Power Module	SHPM	\$ 82
Work Height Power Module	WHPM	103
Work Height Power Module Adder	WHPMA	82

#### Power Duplexes — Box of 6

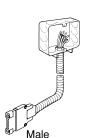
	Catalog	
Item	Number	Price
Circuit I	TWD1	\$115
Circuit II	TWD2	115
Circuit III	TWD3	115
Circuit IVA	TWD4	128

Single Power Duplexes		SIN 711-1	
Item	Catalog Number	Price	
Circuit I	SITD1	\$27	
Circuit II	SITD2	27	
Circuit III	SITD3	27	
Circuit IVA	SITD4	29	

A A A A A A A A A A A A A A A A A A A	
Male	

Base Feeds			SIN 711-1
ltem	Cord Length	Catalog Number	Price
4-Circuit, Hardwired, End Mount 4-Circuit, For use in	6' (1829)	EBFH	\$134
New York City (not shown)	6' (1829)	BFHNY	143

Ceiling Feed		SIN 711-1
ltem	Catalog Number	Price
4-Circuit	CFTP	\$99



#### **Pass-Through Harness**

Pass-Through Harnesses bring power from a feed point to a distribution point at a Power Module. Harnesses are available in lengths from 24" (610) to 141" (3581) in 3" (76) increments and 16" (406) Male/Male Harness for connecting Power at 3- and 4-way panel intersections.

#### Male/Male Harness

One is required at each 4-way condition.

# **Electrical Components**

#### End Block

The new TrendWall Electrical End Block (TEEB) provides necessary connectors at the end of a TrendWall Modular Electrical run. One is required at the end of a run.

#### For Hardwire Installations

Electrical boxes are not included, however, Trendway recommends the use of one of the following: Appleton M1-250, Bowers 1-MBS, Raco 690, Steel City GW-125-C or equivalent.

	Pass-Through Harness		SIN 711-1
	 	Catalog Number	Price
Female M	ale 24" (610)	THARN24	\$85
	27" (686)	THARN27	85
	30" (762)	THARN30	85
	33" (838)	THARN33	85
	36" (914)	THARN36	85
	39" (991)	THARN39	85
	42" (1067)	THARN42	\$101
	45" (1143)	THARN45	101
	48" (1219)	THARN48	101
	51" (1295)	THARN51	101
	54" (1372)	THARN54	101
	57" (1448)	THARN57	101
	60" (1524)	THARN60	\$116
	63" (1600)	THARN63	116
	66" (1676)	THARN66	116
	69" (1753)	THARN69	116
		THARN72	116
	72" (1829)		
	75" (1905)	THARN75 THARN78	116
	78" (1981)		\$132
	81" (2057)	THARN81	132
	84" (2134)	THARN84	132
	87" (2210)	THARN87	132
	90" (2286)	THARN90	132
	93" (2362)	THARN93	132
	96" (2438)	THARN96	\$147
	99" (2515)	THARN99	147
	102" (2591)	THARN102	147
	105" (2667)	THARN105	147
	108" (2743)	THARN108	147
	111" (2819)	THARN111	147
	114" (2896)	THARN114	\$163
Male Male	117" (2972)	THARN117	163
Wale	120" (3048)	THARN120	163
	123" (3124)	THARN123	163
	126" (3200)	THARN126	163
	129" (3277)	THARN129	163
	132" (3353)	THARN132	\$175
	135" (3429)	THARN135	175
	138" (3505)	THARN138	175
	141" (3581)	THARN141	175
	16" (406) Male/Male Harness	TCHMM	\$76
Female/Female	End Block		SIN 711-1
	ltem	Catalog Number	Price
Female/Femal	e End Diack	TEED	<u></u>
i emaie/i emai	e End Block	TEEB	\$27

Trendway Customer Care Phone 1-800-893-8115 Fax 1-800-893-8121

#### Trendway GSA Representatives

#### EASTERN REGION

**Dave McGinn Regional Manager** Holland, MI 49424 ph. 616-399-3900 fax 616-399-0668

Nick Pannunzio DC, MD, VA Washington, DC 20005 ph. 202-408-7430 fax 202-408-7439

**The Michela Group DC, MD, VA** Washington, DC 20005 ph. 202-408-7460 fax 202-408-7469

Timonium, MD 21093 ph. 410-804-6161 fax 410-252-0771

Midlothian, VA 23113 ph. 804-539-4800 fax 804-539-4800

Valinote Foster Associates NJ, Eastern PA

Moorestown, NJ 08057 ph. 856-235-7450 fax 856-722-9706

Brad Baldwin MA, RI, CT, VT, ME, NH Waymouth, MA 02188 ph. 508-563-3300 fax 508-563-3300

Pringle Ward Associates NYC, North NJ, S.NY New York, NY 10016 ph. 212-689-0300 fax 212-689-7143

#### Whitemore Associates Upper NY

Jamestown, NY 14701 ph. 716-661-3405 fax 716-661-3409

#### SOUTHEAST REGION

**Bryan Durkis Regional Manager** Atlanta, GA 30350 ph. 678-352-8341 fax 678-352-8341

#### Options Business Furniture FL

Apollo Beach, FL 33572 ph. 813-641-1645 fax 813-641-1645

Plantation, FL 33322 ph. 954-678-8761 fax 954-423-6892

Orlando, FL 32808 ph. 407-578-9115 fax 407-295-1594

Gainsville, FL 32607 ph. 352-332-1941 fax 352-332-1941

**Carolina Rep Lines NC, SC** Raleigh, NC 27615 ph. 919-841-1178 fax 919-796-9399

**Rick McDonald MS, AL, LA** Fernwood, MS 39635 ph. 601-684-4229 fax 601-341-5008

#### Wolf Associates TN Prontwood TN 27

Brentwood, TN 37027 ph. 615-943-8478 fax 615-377-2370

#### CENTRAL REGION

**Mike Hall Regional Manager** Holland, MI 49424 ph. 616-399-3900 fax 616-399-0668

**Great Lakes Contract Group MI** Kalamazoo, MI 49004 ph. 269-342-8354 fax 269-342-8354

**Dan Binford & Associates KY, OH, IN, W.PA** Cincinnati, OH 45206 ph. 513-221-4800 fax 513-475-5838

**Contract Furniture Resource IL, WI** Chicago, IL 60610 ph. 312-661-1808 fax 312-661-0823

Russell Firth Northern TX, OK, AR Dallas, TX 75080 ph. 972-743-8717

Brenda Blair San Antonio, Austin, El Paso San Antonio, TX 78130 ph. 210-861-2273 fax 830-214-0626

**Cronan-Stinson Inc. Southern TX** Houston, TX 77057 ph. 713-974-4083 fax 713-974-5683

San Antonio, TX 78266 ph. 210-424-0508 fax 210-424-0508

Dakota Sales Services MN, IA, ND, SD Rosemount, MN 55068 ph. 651-322-5930 fax 651-322-9265

**Scott Burroughs NE, KS, MO, S.IL** Overland Parks, KS 66212 ph. 913-515-3251 fax 913-541-0507

#### WESTERN REGION

**Jim Smith Regional Manager** Pasadena, CA 91107 ph. 626-398-9864 fax 626-398-3164

**Fuller Associates WA, OR, ID, MT, AK, HI** Mill Creek, WA 98012 ph. 425-741-0331 fax 425-742-6198

Portland, OR 97202 ph. 503-209-9519 fax 503-232-8270

Kathryn Grace S.CA Pasadena, CA 91105 ph. 213-622-8197 fax 616-994-5450

Mark McGregor N.CA Montara, CA 94037 ph. 650-563-9151

. fax 650-563-9330

Scott Mitchell S.CA Corona, CA 92882 ph. 951-734-4332 fax 951-734-0558

**Ferradino Marketing AZ, NM, NV** Cave Creek, AZ 85331 ph. 602-749-0576 fax 602-943-8564

P.O. Box 9016 Holland, MI 49422-9016 Phone: 616-399-3900 Fax: 616-399-0668 www.trendway.com

Customer Service Phone: 1-800-893-8115 Fax: 1-800-893-8121

GSA 248 © Trendway Corporation, 2007

Trendway.